

Troop Start-up Guide

Quick-Reference Guide for New Troop Leaders





2023 - 2024

Quick Start Checklist

- □ Complete required Troop Start-up Training, available on gsLearn. This training is required for all troop leaders and needs to be completed to receive a copy of your troop bank letter. This should be completed in your first 15 days as a troop leader. (For in-person opportunities connect with your Community Development Manger).
- Collaborate with co-leader. Not sure who your co-leader is, view Troop Roster on My GS.
 Don't have a co-leader yet, Girl Scout staff will help you find one.
- Grab a coffee/set-up Zoom meeting.

Identify meeting location and best date and time for troop meetings.

each other.Talk about strengths and

concerns in

a meeting.

relations to running

Get to know

- How often you would like to meet?
- Connect with your Community Development Manager/Service Unit for on going support during your first year.
- □ Schedule a parent/caregiver meeting.
- View parent/ caregiver meeting outline, invite adults to attend meeting.
 Ask parents/ caregivers to help with additional troop volunteer roles.
- Provide ongoing communication to the parents/caregivers.
- Open troop bank account at our preferred bank, Fifth Third Bank (Check in with your Community Development Manager about opening an account at a different bank.)
- □ Complete your Bank Information Form at <u>gswo.org/bankform</u> after your account has been opened.
- □ Create your Year Plan in the Volunteer Toolkit.

Checklist

Make it Happen! A handy troop checklist.

Here are 10 essential things you can do to make your troop year a success!

Help the girls decide what they want to do this year in Girl Scouts. What badges, Journeys, and awards do they want to earn? What events would they like to attend?

Host an investiture ceremony/parent meeting at the beginning of the year. Let the girls do the planning, and invite the whole family to attend!

Start each meeting with the Girl Scout Promise and Law. Ask girls to share examples of how they have used the Promise and Law in their lives since the last meeting.

- Set a plan to earn 4 badges. Visit the Volunteer Toolkit to explore badge ideas
- Attend a council-sponsored event to try new things and meet other Girl Scouts.
 - Attend a community-sponsored event to explore your community and connect with experts.
- Complete a Girl Scout Journey, including a take-action project at the end.

Participate in the cookie program to build to your troop budget to achieve the girls' goals. Don't forget about the Fall Product Program, too!

Get girls outdoors! Do an age appropriate outdoor experience or just go for a hike in a local park or meet outside. Check out the events in this book to get you started.

Recognize girls' accomplishments. Host a bridging event or a court of awards ceremony at the end of the year. Invite the whole family, and let the girls take the lead.

Welcome

We're excited you've decided to become a Girl Scout Volunteer! Girls and volunteers are the heart of Girl Scouting, and we thank you for your commitment as a Girl Scouts of Western Ohio volunteer. You are making a lasting difference in many girls' lives—one meeting, one event, one day at a time! We're glad you're here. This guide is intended to be used in conjunction with your gsLearn New Leader: Troop Start-up Training to help you get started with your new Girl Scout troop.

Your Support Team

Girl Scouts of Western Ohio includes both volunteer and professional staff who provide support to service units and volunteers. Our council is divided into geographic areas called service units. Your service unit consists of girls and adults from your neighborhood and surrounding schools. It's led by volunteers who support local leaders and organize local meetings and events to support troops.

| GSUSA | Council Code: 240 |
|---------------------------------------|------------------------|
| Council | Troop #: |
| | Service Unit #: |
| Service Unit | Service Unit Name: |
| Troop Girls are at | Social Media: |
| the center of everything we do! | Local Support Meetings |
| weud | Day: |
| | Time: |
| | Location: |

Service Team

A service team is a group of administrative volunteers appointed by council staff and the service unit chair to support Girl Scouting in the service unit.

| Your Key Contacts | Name | Email | Phone |
|--|------|-------|-------|
| Local Volunteer Support | | | |
| GSWO Staff Community Development Manager | | | |

We are here for you!

Contact our Customer Care Team at 888.350.5090 or email at <u>customercare@gswo.org</u>.

New Troop Startup Guide | Page 3

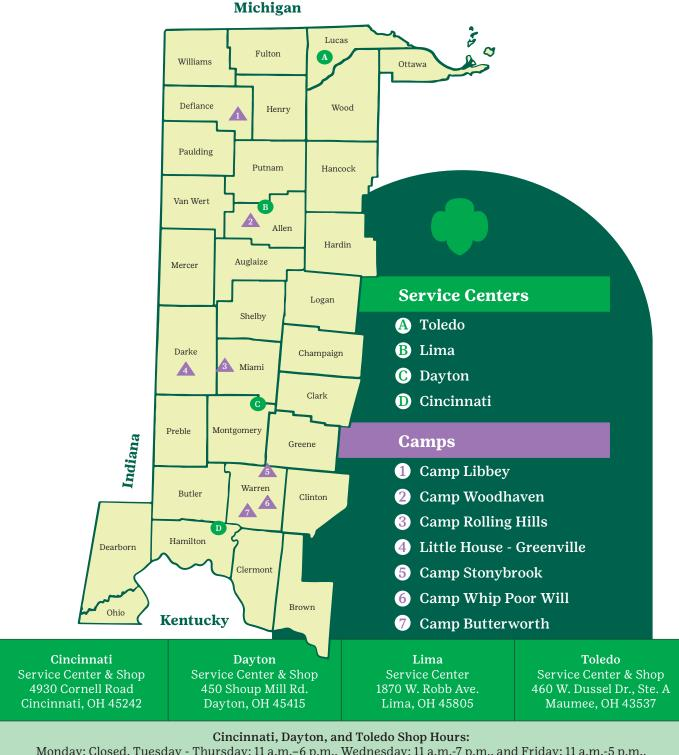
Table of Contents

| PageSubject2Quick Start Checklist3Welcome5Our Council6Girl Scout Foundations7Girl Scout History8Girl Scout Leadership Experience Introduction9Girl Scout Program Processes10Foundational Girl Scout Activities11Additional Resources12MyGS13Getting Started on the Volunteer Toolkit14Register for Events15Rallyhood16Required Adult Trainings17Property Reservations20Girl Scout Traditions21Inclusion in Girl Scouts22Getting Started Pages 22 - 2823Setting Urroop Meetings24Troop Committee Sign Up25Engaging Family Support to Create Your Troop Committee26Troop Communication27Parent/Caregiver Meeting Agenda28Parent/Caregiver Meeting Agenda29Guiding Your Troop Pages 29 - 3529Guiding Your Troop30Girl Scout Safety31Girl Scout Safety32Transporting Girls33Girl Scout Year at a Glance | Gir | Girl Scout Foundations Pages 2 - 21 | | | |
|--|---------------------------------|---|--|--|--|
| 3 Welcome 3 Our Council 6 Girl Scout Foundations 7 Girl Scout History 8 Girl Scout Leadership Experience Introduction 9 Girl Scout Program Processes 10 Foundational Girl Scout Activities 11 Additional Resources 12 MyGS 13 Getting Started on the Volunteer Toolkit 14 Register for Events 15 Rallyhood 16 Required Adult Trainings 17-19 Property Reservations 20 Girl Scout Traditions 21 Inclusion in Girl Scouts Getting Started Pages 22 - 28 22 Getting Started 23 Setting up Troop Meetings 24 Troop Committee Sign Up 25 Engaging Family Support to Create Your Troop Committee 26 Troop Communication 27 Parent/Caregiver Meeting Agenda 28 Parent/Caregiver Meeting Agenda 29 Guiding Your Troop 30 Meeting Planning 31 Girl Scout/Adult R | Page | Subject | | | |
| 5Our Council6Girl Scout Foundations7Girl Scout History8Girl Scout Leadership Experience Introduction9Girl Scout Program Processes10Foundational Girl Scout Activities11Additional Resources12MyGS13Getting Started on the Volunteer Toolkit14Register for Events15Rallyhood16Required Adult Trainings17-19Property Reservations20Girl Scout Traditions21Inclusion in Girl ScoutsGetting Started Pages 22 - 2822Getting Started23Setting up Troop Meetings24Troop Committee Sign Up25Engaging Family Support to Create Your Troop Committee26Troop Communication27Parent/Caregiver Meeting Agenda28Parent/Caregiver Meeting Agenda29Guiding Your Troop30Meeting Planning31Girl Scout Safety32Transporting Girls33Girl Scout/Adult Ratio34Girl Scout/Adult Ratio | 2 | Quick Start Checklist | | | |
| 6Girl Scout Foundations7Girl Scout History8Girl Scout Leadership Experience Introduction9Girl Scout Program Processes10Foundational Girl Scout Activities11Additional Resources12MyGS13Getting Started on the Volunteer Toolkit14Register for Events15Rallyhood16Required Adult Trainings17-19Property Reservations20Girl Scout Traditions21Inclusion in Girl Scouts22Getting Started Pages 22 - 2823Setting up Troop Meetings24Troop Committee Sign Up25Engaging Family Support to Create Your Troop Committee26Troop Communication27Parent/Caregiver Meeting Agenda28Parent/Caregiver Meeting Agenda30Meeting Planning31Girl Scout Safety32Transporting Girls33Girl Scout/Adult Ratio34Girl Scout/Adult Ratio | 3 | Welcome | | | |
| 7Girl Scout History8Girl Scout Leadership Experience Introduction9Girl Scout Program Processes10Foundational Girl Scout Activities11Additional Resources12MyGS13Getting Started on the Volunteer Toolkit14Register for Events15Rallyhood16Required Adult Trainings17-19Property Reservations20Girl Scout Traditions21Inclusion in Girl Scouts22Getting Started23Setting UP Troop Meetings24Troop Committee Sign Up25Engaging Family Support to Create Your Troop Committee26Troop Communication27Parent/Caregiver Meeting Agenda28Parent/Caregiver Meeting Agenda29Guiding Your Troop30Meeting Planning31Girl Scout Safety32Transporting Girls33Girl Scout/Adult Ratio34Girl Scout Year at a Glance | 5 | Our Council | | | |
| 8Girl Scout Leadership Experience Introduction9Girl Scout Program Processes10Foundational Girl Scout Activities11Additional Resources12MyGS13Getting Started on the Volunteer Toolkit14Register for Events15Rallyhood16Required Adult Trainings17-19Property Reservations20Girl Scout Traditions21Inclusion in Girl Scouts22Getting Started Pages 22 - 2823Setting up Troop Meetings24Troop Committee Sign Up25Engaging Family Support to Create Your Troop Committee26Troop Communication27Parent/Caregiver Meeting Agenda28Parent/Caregiver Meeting Agenda29Guiding Your Troop30Meeting Planning31Girl Scout Safety32Transporting Girls33Girl Scout/Adult Ratio34Girl Scout Year at a Glance | 6 | Girl Scout Foundations | | | |
| 9Girl Scout Program Processes10Foundational Girl Scout Activities11Additional Resources12MyGS13Getting Started on the Volunteer Toolkit14Register for Events15Rallyhood16Required Adult Trainings17-19Property Reservations20Girl Scout Traditions21Inclusion in Girl ScoutsGetting Started Pages 22 - 2822Getting Started23Setting up Troop Meetings24Troop Committee Sign Up25Engaging Family Support to Create Your Troop Committee26Troop Communication27Parent/Caregiver Meeting Agenda28Parent/Caregiver Meeting Agenda29Guiding Your Troop30Meeting Planning31Girl Scout Safety32Transporting Girls33Girl Scout Year at a Glance | 7 | Girl Scout History | | | |
| 10Foundational Girl Scout Activities11Additional Resources12MyGS13Getting Started on the Volunteer Toolkit14Register for Events15Rallyhood16Required Adult Trainings17-19Property Reservations20Girl Scout Traditions21Inclusion in Girl ScoutsGetting Started Pages 22 - 2822Getting Started Pages 22 - 2823Setting up Troop Meetings24Troop Committee Sign Up25Engaging Family Support to Create Your Troop Committee26Troop Communication27Parent/Caregiver Meeting Agenda28Parent/Caregiver Meeting Agenda29Guiding Your Troop30Meeting Planning31Girl Scout Safety32Transporting Girls33Girl Scout Year at a Glance | 8 | Girl Scout Leadership Experience Introduction | | | |
| 11Additional Resources12MyGS13Getting Started on the Volunteer Toolkit14Register for Events15Rallyhood16Required Adult Trainings17-19Property Reservations20Girl Scout Traditions21Inclusion in Girl Scouts22Getting Started Pages 22 - 2823Setting up Troop Meetings24Troop Committee Sign Up25Engaging Family Support to Create Your Troop Committee26Troop Communication27Parent/Caregiver Meeting Agenda28Parent/Caregiver Meeting Agenda29Guiding Your Troop30Meeting Planning31Girl Scout Safety32Transporting Girls33Girl Scout Year at a Glance | 9 | Girl Scout Program Processes | | | |
| 12MyGS13Getting Started on the Volunteer Toolkit14Register for Events15Rallyhood16Required Adult Trainings17-19Property Reservations20Girl Scout Traditions21Inclusion in Girl Scouts22Getting Started Pages 22 - 2823Setting up Troop Meetings24Troop Committee Sign Up25Engaging Family Support to Create Your Troop Committee26Troop Communication27Parent/Caregiver Meeting Agenda28Parent/Caregiver Meeting Agenda29Guiding Your Troop30Meeting Planning31Girl Scout Safety32Transporting Girls33Girl Scout Year at a Glance | 10 | Foundational Girl Scout Activities | | | |
| 13Getting Started on the Volunteer Toolkit14Register for Events15Rallyhood16Required Adult Trainings17-19Property Reservations20Girl Scout Traditions21Inclusion in Girl ScoutsGetting Started Pages 22 - 2822Getting Started23Setting up Troop Meetings24Troop Committee Sign Up25Engaging Family Support to Create Your Troop Committee26Troop Communication27Parent/Caregiver Meeting Agenda28Parent/Caregiver Meeting Agenda29Guiding Your Troop30Meeting Planning31Girl Scout Safety32Transporting Girls33Girl Scout Year at a Glance | 11 | Additional Resources | | | |
| 14Register for Events15Rallyhood16Required Adult Trainings17-19Property Reservations20Girl Scout Traditions21Inclusion in Girl ScoutsGetting Started Pages 22 - 2822Getting Started23Setting up Troop Meetings24Troop Committee Sign Up25Engaging Family Support to Create Your Troop Committee26Troop Communication27Parent/Caregiver Meeting Agenda28Parent/Caregiver Meeting Agenda29Guiding Your Troop30Meeting Planning31Girl Scout Safety32Transporting Girls33Girl Scout Year at a Glance | 12 | MyGS | | | |
| 15Rallyhood16Required Adult Trainings17-19Property Reservations20Girl Scout Traditions21Inclusion in Girl Scouts22Getting Started Pages 22 - 2823Setting up Troop Meetings24Troop Committee Sign Up25Engaging Family Support to Create Your Troop Committee26Troop Communication27Parent/Caregiver Meeting Agenda28Parent/Caregiver Meeting Agenda29Guiding Your Troop30Meeting Planning31Girl Scout Safety32Transporting Girls33Girl Scout Year at a Glance | 13 | Getting Started on the Volunteer Toolkit | | | |
| 16Required Adult Trainings17-19Property Reservations20Girl Scout Traditions21Inclusion in Girl Scouts21Inclusion in Girl Scouts22Getting Started Pages 22 - 2823Setting up Troop Meetings24Troop Committee Sign Up25Engaging Family Support to Create Your Troop Committee26Troop Communication27Parent/Caregiver Meeting Agenda28Parent/Caregiver Meeting Agenda29Guiding Your Troop30Meeting Planning31Girl Scout Safety32Transporting Girls33Girl Scout Year at a Glance | 14 | Register for Events | | | |
| 17-19Property Reservations20Girl Scout Traditions21Inclusion in Girl ScoutsGetting Started Pages 22 - 2822Getting Started23Setting up Troop Meetings24Troop Committee Sign Up25Engaging Family Support to Create Your Troop Committee26Troop Communication27Parent/Caregiver Meeting28Parent/Caregiver Meeting AgendaGuiding Your Troop Pages 29 - 3529Guiding Your Troop30Meeting Planning31Girl Scout Safety32Transporting Girls33Girl Scout Year at a Glance | 15 | Rallyhood | | | |
| 20Girl Scout Traditions21Inclusion in Girl ScoutsGetting Started Pages 22 - 2822Getting Started23Setting up Troop Meetings24Troop Committee Sign Up25Engaging Family Support to Create Your Troop Committee26Troop Communication27Parent/Caregiver Meeting Agenda28Parent/Caregiver Meeting Agenda29Guiding Your Troop30Meeting Planning31Girl Scout Safety32Transporting Girls33Girl Scout/Adult Ratio34Girl Scout Year at a Glance | 16 | Required Adult Trainings | | | |
| 21Inclusion in Girl Scouts21Inclusion in Girl Scouts22Getting Started Pages 22 - 2822Getting Started23Setting up Troop Meetings24Troop Committee Sign Up25Engaging Family Support to Create Your Troop Committee26Troop Communication27Parent/Caregiver Meeting28Parent/Caregiver Meeting AgendaGuiding Your Troop Pages 29 - 3529Guiding Your Troop30Meeting Planning31Girl Scout Safety32Transporting Girls33Girl Scout/Adult Ratio34Girl Scout Year at a Glance | 17-19 | Property Reservations | | | |
| Getting Started Pages 22 - 2822Getting Started23Setting up Troop Meetings24Troop Committee Sign Up25Engaging Family Support to Create Your Troop Committee26Troop Communication27Parent/Caregiver Meeting28Parent/Caregiver Meeting AgendaGuiding Your Troop Pages 29 - 3529Guiding Your Troop30Meeting Planning31Girl Scout Safety32Transporting Girls33Girl Scout/Adult Ratio34Girl Scout Year at a Glance | 20 | Girl Scout Traditions | | | |
| 22Getting Started23Setting up Troop Meetings24Troop Committee Sign Up25Engaging Family Support to Create Your Troop Committee26Troop Communication27Parent/Caregiver Meeting28Parent/Caregiver Meeting AgendaUiding Your Troop Pages 29 - 3529Guiding Your Troop30Meeting Planning31Girl Scout Safety32Transporting Girls33Girl Scout Year at a Glance | 21 | Inclusion in Girl Scouts | | | |
| 23Setting up Troop Meetings24Troop Committee Sign Up25Engaging Family Support to Create Your Troop Committee26Troop Communication27Parent/Caregiver Meeting28Parent/Caregiver Meeting AgendaGuiding Your Troop Pages 29 - 3529Guiding Your Troop30Meeting Planning31Girl Scout Safety32Transporting Girls33Girl Scout/Adult Ratio34Girl Scout Year at a Glance | Getting Started Pages 22 - 28 | | | | |
| 24Troop Committee Sign Up25Engaging Family Support to Create Your Troop Committee26Troop Communication27Parent/Caregiver Meeting28Parent/Caregiver Meeting AgendaGuiding Your Troop Pages 29 - 3529Guiding Your Troop30Meeting Planning31Girl Scout Safety32Transporting Girls33Girl Scout/Adult Ratio34Girl Scout Year at a Glance | 22 | Getting Started | | | |
| 25Engaging Family Support to Create Your Troop Committee26Troop Communication27Parent/Caregiver Meeting28Parent/Caregiver Meeting AgendaGuiding Your Troop Pages 29 - 3529Guiding Your Troop30Meeting Planning31Girl Scout Safety32Transporting Girls33Girl Scout/Adult Ratio34Girl Scout Year at a Glance | 23 | Setting up Troop Meetings | | | |
| 25Create Your Troop Committee26Troop Communication27Parent/Caregiver Meeting28Parent/Caregiver Meeting Agenda Uiding Your Troop Pages 29 - 3529Guiding Your Troop30Meeting Planning31Girl Scout Safety32Transporting Girls33Girl Scout/Adult Ratio34Girl Scout Year at a Glance | 24 | Troop Committee Sign Up | | | |
| 27 Parent/Caregiver Meeting 28 Parent/Caregiver Meeting Agenda Cuiding Your Troop Pages 29 - 35 29 Guiding Your Troop 30 Meeting Planning 31 Girl Scout Safety 32 Transporting Girls 33 Girl Scout/Adult Ratio 34 Girl Scout Year at a Glance | 25 | | | | |
| 28Parent/Caregiver Meeting AgendaGuiding Your Troop Pages 29 - 3529Guiding Your Troop30Meeting Planning31Girl Scout Safety32Transporting Girls33Girl Scout/Adult Ratio34Girl Scout Year at a Glance | 26 | Troop Communication | | | |
| Guiding Your Troop Pages 29 - 3529Guiding Your Troop30Meeting Planning31Girl Scout Safety32Transporting Girls33Girl Scout/Adult Ratio34Girl Scout Year at a Glance | 27 | Parent/Caregiver Meeting | | | |
| 29Guiding Your Troop30Meeting Planning31Girl Scout Safety32Transporting Girls33Girl Scout/Adult Ratio34Girl Scout Year at a Glance | 28 | Parent/Caregiver Meeting Agenda | | | |
| 30 Meeting Planning 31 Girl Scout Safety 32 Transporting Girls 33 Girl Scout/Adult Ratio 34 Girl Scout Year at a Glance | G | uiding Your Troop Pages 29 - 35 | | | |
| 31 Girl Scout Safety 32 Transporting Girls 33 Girl Scout/Adult Ratio 34 Girl Scout Year at a Glance | 29 | Guiding Your Troop | | | |
| 32 Transporting Girls 33 Girl Scout/Adult Ratio 34 Girl Scout Year at a Glance | 30 | Meeting Planning | | | |
| 33 Girl Scout/Adult Ratio 34 Girl Scout Year at a Glance | 31 | Girl Scout Safety | | | |
| 33 Girl Scout/Adult Ratio 34 Girl Scout Year at a Glance | 32 | Transporting Girls | | | |
| 34 Girl Scout Year at a Glance | 33 | | | | |
| | | | | | |
| 35 Guiding Your Troop | 35 | Guiding Your Troop | | | |

| P | roduct Programs Pages 36 - 39 |
|-------|---|
| Page | Subject |
| 36-39 | Product Programs |
| , | Troop Finances Pages 40 - 50 |
| 40 | Financing the Fun |
| 41 | Troop Checking Account Information |
| 42 | Checklist for Opening a Troop Checking Account |
| 43-46 | Troop Financial Management |
| 46-47 | Money Management Techniques |
| 47-48 | Record Keeping |
| 48 | Finance Reporting Reminders |
| 49-50 | VTK Finance Tab FAQs |
| For | ms and Documents Pages 51 - 75 |
| 51 | Forms and Documents |
| 52 | Girl Code of Conduct |
| 53 | Troop and Parent/Caregiver Agreement |
| 54-55 | Ways Adults Can Support the Troop |
| 56 | Girl Membership |
| 57 | Adult Membership |
| 58 | Request for Troop Start-up Funds |
| 59 | Volunteer Learning Tracker |
| 60-61 | Girl Medical History and Release Form |
| 62 | Adult Medical and Release Form |
| 63 | Photo Release Form for Minors |
| 64 | Photo Release Form for Adults |
| 65 | Permission Slip |
| 66-67 | Incident/Accident Report |
| 68 | Ohio Tax Exempt Certificate |
| 69 | Indiana Tax Exempt Certificate |
| 70-71 | Money Earning Approval Form |
| 72 | New Leader Patches |
| 73-75 | Girl Scout Terms |

Our Council

Girl Scouts of Western Ohio is comprised of four regional service centers and six camp properties. We have a team of staff that are here to support you. We welcome you to connect with staff support and resources at any of the local service centers across our council.



<u>Monday:</u> Closed, <u>Tuesday - Thursday:</u> 11 a.m.–6 p.m., Wednesday: 11 a.m.–7 p.m., and <u>Friday:</u> 11 a.m.–5 p.m.. September-May, 2nd Saturday of the month: 9 a.m. - 12 p.m.. All shops close 1:30-2 p.m. for lunch. If you live in the Lima region, you are eligible for free shipping at <u>gswo.org/limafreeshipping</u>.

Have questions or need assistance?

Contact: Customer Care at 888.350.5090 or Email: <u>customercare@gswo.org</u>

Girl Scout Foundations

Chapter Overview

- Learn the history of Girl Scouts
- Understand the Girl Scout Leadership Experience, which includes the Foundational Girl Scout Program, Program Processes, and Core Outcomes
- Familiarize yourself with Girl Scouts resources and where to find them

- Embrace your role as a Girl Scout Leader to be inclusive
- Get to know Girl Scout Traditions and Lingo

Girl Scout Promise

On my honor, I will try: To serve God and my country, To help people at all times, And to live by the Girl Scout Law.

Girl Scout Law

I will do my best to be honest and fair, friendly and helpful, considerate and caring, courageous and strong, and responsible for what I say and do, *and to* respect myself and others, respect authority, use resources wisely, make the world a better place, and be a sister to every Girl Scout.







Girl Scout History

1912



1944



March 12:

Juliette Gordon Low establishes the first Girl Guide troop in Savannah, Georgia with 18 girls. 108 girls enrolled as members following the first troop meeting.



Mrs. Edith Wilson,

the country's First Lady, becomes the first honorary president of Girl Scouts.

First troop of physically disabled girls

in the U.S. organizes in New York City.

May 6:

Toledo Girl Scout Council receives first U.S. charter. Later in May, Cincinnati Girl Scout Council receives the second charter.





Milestone

Nearly 100 Girl Scout Councils in the U.S., with almost 70,000 girl members.

October 31:

Juliette Gordon Low's birthday, becomes known as Founder's Day in Girl Scouts.



Cookie Program

First nationally-franchised Girl Scout Cookie Program.

Service Hours

Girl Scout check for 15,430,000 hours of service is given to President Roosevelt.

Milestone

1 million members register in Girl Scouts. More than a quarter of a million girls go to Girl Scout camps.





Silver and Gold Award

The Silver and Gold Award become the two highest awards Cadette and Senior Girl Scouts can earn.





100th Anniversary of Girl Scouts

In May, the Toledo Art Museum dedicates a State of Ohio historical marker to celebrate being the first council chartered.





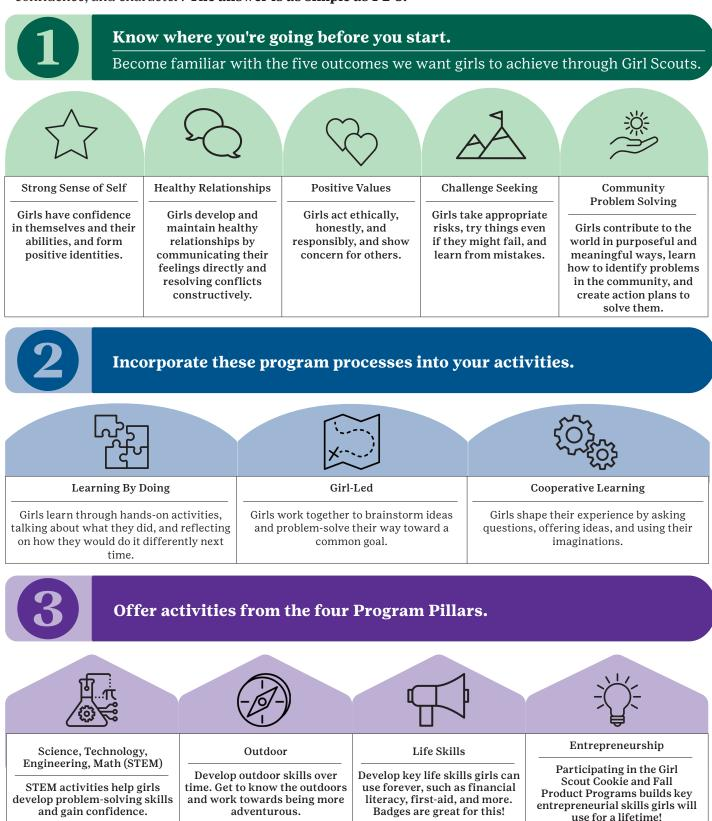
GSUSA Announces STEM initiative

GSUSA announces a national initiative to reduce the gender gap in STEM fields by bringing 2.5 million girls into the STEM pipeline over the next eight years.

Girl Scout Leadership Experience Introduction

What sets the Girl Scout Program apart?

The Girl Scout Leadership Experience is a variety of fun, challenging, and experiential activities that make the Foundational Girl Scout Program. Have you ever wondered how Girl Scouts builds girls of courage, confidence, and character? **The answer is as simple as 1-2-3!**



New Troop Startup Guide | Page 8

How the Girl Scout Program Works

The Girl Scout Leadership Experience comes to life when activities are led by girls, features cooperative learning, and highlights learning by doing. These three processes allow girls to ask questions, offer ideas, use their imaginations, learn to work together, brainstorm, problem-solve, and reflect on their experiences. You can also help girls get the most out of their experience by encouraging parents/caregivers to take time to ask questions and reflect at home.

Girl Scout Program Processes in Action

1. Girl-led:

Girls play an active role in decision-making, goal-setting, and leading their Girl Scout Leadership Experience.

Here are some examples:

- Start with Daisies by repeating activities you hear girls say they enjoy
- Move through the progression by providing choices for Brownies to vote upon
- Allow Juniors to lead an activity or session or plan an element of an event
- Daisies/Brownies can also vote between multiple options, such as choosing vanilla cake or chocolate cake or doing the Pets or Bugs badges
- Allow Brownies to express what activities they would like to include in their troop meetings

2. Cooperative Learning:

Girls work together toward shared goals and learn from one another in an atmosphere of respect and collaboration that encourages the sharing of skills, knowledge, and learning.

- Provide opportunities for girls to complete tasks or projects that require girls to work together
- Expose girls to others with views and opinions different than their own
- Encourage girls to utilize individual talents to contribute to group tasks

3. Learning by Doing:

Also known as experiential learning, this is a hands-on learning process that engages girls in a cycle of action and reflection that results in deeper understanding of concepts and mastery of practical skills.

- Get girls out of their seats and involved in the task at hand
 - Allow girls to present and lead hands-on activities to the troop
- Ask debriefing questions that encourage girls to think about what they like, don't like, what they have learned, and what they will do with that information during and after an activity



Foundational Girl Scout Activities

What makes Girl Scouts truly unique? The breadth of activities the girls have an opportunity to experience. Everything is designed especially for and tested by girls! Our Girl Scout Program centers around our research-backed Girl Scout Leadership Experience—that is, what girls do and how they do it. There are so many ways to make sure your girls get the full Girl Scout experience in a way that excites and inspires them! The grade level–specific resources will help you break it down for your girls and allow you to customize your troop, which gives girls opportunities to explore what interests them. GSUSA recommends that girls do 4 or more of the Foundational Girl Scout Activities each year.





Badges, Outdoor & Journeys, Camping & Awards Product Program

Exj + Su A Gin Sis

Variety of Experience + Supportive Adults = Girl Scout Sisterhood



Service and

Take Action



Field Trips

or Girl Scout

Events



Traditions

Girl Scout Handbooks

Girl Scouting has never been more exciting than with the Girl Scout Handbook. Learn about Girl Scout history, special ceremonies, badges, National Leadership Journeys and awards. Girl Scout Daisies focus on the Girl Scout Promise and Law and Girl Scout Brownies through Ambassadors focus on skill building. The Girl Scout Handbook complements the Girl Scout Journeys by helping girls build skills to become successful and gain the confidence to do amazing things! Girl Scouts also has badge pamphlets for purchase. These pamphlets provide the steps needed for the girls to earn badges of their choice.

Journeys

Girls Scouts is girl-led, and Girl Scout Journeys are no exception. At each grade level, troops will pick a topic that interests them the most (from one of our seven Journeys), whether it's caring for animals, taking a stand for girls, exploring STEM (science, technology, engineering, or math), helping others, spreading kindness, protecting the environment; or anything else important to them. While Girl Scouts are earning awards for their uniform, they'll explore, discover and create a Take Action project that will power a lifetime of leadership and success!

Get your resources the way you prefer

For printed resources, visit one of our council shops or order online at <u>girlscoutshop.com</u>. We welcome you to connect with support staff to get resources at any of the local service centers across our council (addresses located on page 5). Our shop staff will help you find everything you need, including a starter kit for new Girl Scouts, (includes grade level handbook), uniforms, badges, awards, or other Girl Scout items. If we don't have what you're looking for, we can order it.



Badges and awards are earned by completing the requirements in the Foundational Girl Scout Program. These are placed on the FRONT of the uniform.

Patches are given to girls for attending events or activities. These are placed on the BACK of the uniform. Patches are given to girls for attending activities, completing the requirements of patch programs, or to signify something that isn't an event or activity (I.e. My mom is a GS leader).

Additional Resources

GSWO Resource Centers

We've updated our GSWO Resource Centers across the council with common items that troops can borrow to enrich their Girl Scout experience! A library of books, guides, activity kits, flags and more for troops to checkout for a ceremony, troop meeting or other activities are found at each Girl Scout Center. Find a full list of items available and the online checkout form from the GSWO Resource Centers section on the website under the Members tab.



Volunteer Essentials

Volunteer Essentials is just that—an essential guide to all things volunteering. Think of it as your Girl Scouts encyclopedia. All the legal, procedure, and policy guidelines are outlined here for you in one handy document. Check it out at <u>gswo.org/volunteeressentials</u>!



Program Events Guide

Want to go camping? Program a robot? Create some outdoor art? Learn super cool skills like knot tying, coding, and campfire cooking? Explore our Program Events Guide and get ready for a year full of adventure and fun with Girl Scouts.

To register for events, visit <u>gswo.org/events</u>

- From this page, you can either Explore Events or view the Events List or Events Calendar.
- Select the event you would like to register for (your troop, your girl, or yourself).
- Login using your MyGS login credentials.
- Select Find Events and fill out the search form (for virtual events, use the zip code 45242 when searching).
- Complete the registration, and be prepared to make your payment.

| Safety Activity Checkpoints | When preparing for any activity with girls, always begin by reviewing the <u>Safety Activity Checkpoints</u> written about that particular activity. <u>Safety Activity Checkpoints</u> can be found on the council website. | gswo.org/SAC |
|---|---|--|
| GSWO Blog | This is a great way to get new ideas for troop activities, read success stories, and get new resources. This blog is designed to help leaders bring the Girl Scout Leadership Experience to life in their troop! | gswoblog.org |
| GSWO Service Unit Facebook Groups | Many service units have established their own Facebook pages. This is a great place to find out about service unit meetings and different events/ activities or information put out from your service unit. | Ask your service team or Community Development Manager |
| Volunteer Support on Facebook and Rallyhood | Meet other Girl Scout volunteers from across western Ohio and southeastern Indiana on Rallyhood, our all-in-one communication and collaboration platform, or join our Volunteer Support Facebook group! Get fast answers and feedback from council staff and other volunteers! | <u>gswo.org/rallyhood</u> or "GSWO Volunteer Support" on Facebook |
| Girl Scouts of the USA Website | The national Girl Scout website provides information about Girl Scout programs, including the Girl Scout Journeys and other helpful resources addressing issues that girls and volunteers face in today's world. | girlscouts.org |
| Girl Scouts Grow Kits | Once a new Daisy or Brownie troop is viable (at least 2 troop leaders and 5 girls) GSWO staff will distribute a Girl Scouts Grow Kit with supplies to get your troop started and guidelines on preparing for meetings. | Kits will be distributed by Community Development Manager. |
| New Leader Patch Program | Troop leaders need to fill their vest with patches, too! To celebrate the achievements our new leaders meet throughout the year, we will distribute various patches. | Fill out the form to request your patch at gswo.org/leaderpatch |
| New Leader Rally | Here you can find all the resources you need for your first year as a troop leader, you can connect with other new leaders council wide and find support from staff. | To join you can click the link from your welcome email or follow-up email to troop start-up |

MyGS

MyGS

All Girl Scouts of Western Ohio members have a MyGS account. Using Google Chrome or Firefox as your browser, go to <u>gswo.org</u> and use the following steps to log in, or check out the quick tutorial at <u>gswo.org/newleaders</u>.

- 1. Click on "My GS."
- 2. Click on "Login" in the upper right hand corner. To login, use your MyGS login credentials. Your username is the email address you used when registering for Girl Scouts. If you are not sure which email you used, please call Customer Care at 888.350.5090. Once you have logged in, select "My Account" in upper right corner to access the menu bar.
- 3. From your account you can access the following:
 - **My Household:** See your membership and all family members affiliated with your household. You can renew family memberships from here.
 - **My Troops:** Review your troop's roster, update contact information, and renew your troop's memberships.
 - **My Profile:** Edit your personal information and preferences and change your password.
 - **My Events:** See all events you have registered for.

- Volunteer Toolkit: The Volunteer Toolkit (VTK) is your official source for delivering easy, fun troop meetings year-round! This fully customizable digital planning tool provides you with Girl Scout program content, award requirements, and other resources so you can keep your Girl Scout year running smoothly. Accessible on any computer, tablet, or mobile device, the VTK lets troop leaders access most resources you need to lead the troop.
- **gsLearn:** gsLearn is Girl Scouts' online learning platform. This free platform houses a variety of learning modules that can be completed at your own pace, meaning you can start and stop at your convenience.



Getting Started on the Volunteer Toolkit

Volunteer Toolkit Highlights

What will I find in the Volunteer Toolkit (VTK), and how does it make managing the troop easier?

My Troop:

You will see your girls' contact information in this tab.

- · From here you can send emails to the entire troop
- · Download Excel spreadsheet with girls' information and lists of all marked achievements

Explore:

| Wondering where to get started? You can see all the | exciting options in the Explore tab. You'll be able to: |
|--|---|
| Browse pre-built tracks of badge and Journey activities Create your own activity track with your girls Preview tracks and badge requirements before you add them to your year plan | See an overview of all preselected tracks at the bottom of the page. It's even printable, so you can easily review your options! Don't worry! You can always add, remove, or change your plan as you go, one meeting at a time |
| Year Plan: | |
| From this tab you can: | |
| Set meeting dates and locations | Preview badge and Journey requirements |
| • Add badges, Journeys, and activities to your plan | |
| Meeting Plan: | |
| Make every meeting a success! Here you'll find: | |
| Suggested badge outlines | Send email reminders to your troop about |
| Material lists—supplies you will need | upcoming meetings |
| Printable meeting aids | Track attendance and badge achievements |
| A customizable agenda | |

Resources:

Where do badges belong on her uniform? Which awards can she earn at the next grade level? If you've got questions, you'll find the answers you need on the Resources tab.

- Access GSUSA and GSWO specific resources.
- Find our GSWO council message with monthly reminders
- Use the Badge Explorer to find all the available badges for your girls grade level and the steps she needs to do to complete them

Reminder:

You must be a currently registered member of Girl Scouts and have chosen a leader role in your troop to set up your troop's Volunteer Toolkit Year Plan. Remember, each co-leader logs in with their credentials but sees the same information for your troop. Make sure all leaders know when you have made changes to the account!

Questions? Please feel free to contact Customer Care at 888.350.5090 or <u>customercare@gswo.org</u>

888.350.5090 | gswo.org customercare@gswo.org



New Troop Startup Guide | Page 13

Registering for Events

Visit Girl Scouts of Western Ohio Website - gswo.org

- 1. Visit our website at <u>gswo.org/events</u>
 - Here you will see a calendar of all the different events.
- You can click on events to see full details.
- 2. Or on the content banner click on "MyGS"
 - You will be prompted to log in. Select the yellow "Join" box in the upper right corner. Scroll down and select "Find Events"

Finding Events

- 1. Discover upcoming events in a variety of ways.
 - Explore Events: use filters to narrow down your search, remember to put your zip code in and change the radius of your search. If you are looking for something GSWO specific. Select the box "Show only the events of My Council." Virtual events are all listed under zip code 45242, so use that when searching!
 - Event List: events are listed by month and name. Advanced Search on this page will allow you to filter options and categories.
 - Event Calendar: events are listed chronologically by date.

How to Search to Register for Events

- 1. Locate the event that you would like to register for and click "Register Now" this will take you to the event information and registration page.
- 2. Click on "Register Now"
 - If you have not signed into your MyGS account, you will be prompted to sign in before continuing with your registration.
 - On the left you will see a description and details of the event that you have selected.
- 3. On the right you will see the sign-up/shopping cart. Use the "+" to select the number of spots you need.
- 4. Click "Add Events"

Adding Details

- 1. Add attendee name(s) from the drop down menu
- 2. Choose your payment option

- 3. Click "Submit Member Details"
- 4. Click "Review Cart"

Making a Payment

- 1. Enter payment and billing address
- **3.** You will now see your payment **4.** confirmation and order#
- You have successfully registered for your event!

2. Click "Submit Payment"

For more on how to log into MyGS and how to register for events visit our GSWO YouTube channel and watch our MyGS Training Playlist. If at any point in the process you hit a snag, please contact Customer Care for Assistance at 888.350.5090 or <u>customercare@gswo.org</u>.

For more information and preparation tools, check out the "Intro Meeting" plan in the Volunteer Toolkit.

Rallyhood

How to Create an Account

- Accept your invitation

 Locate Rally
 invitation in your
 email inbox and
 click "Join this Rally"
- Join this Rally -Fill out your basic information and click "Join this Rally".
- Take a Tour And you're in! Browse the Rally and start sharing with the group.

Add Event to the Calendar

Add events to a shared calendar to keep everyone on the same page with troop meetings, outings and more.

- Creating an Event
 - 1. Click on "+ Create Event" under the Calendar tab
 - 2. Fill in the basic information of the event
 - **3.** Click "Save" to add the event to your Rally

Other Features - RSVP, sync with personal calendar, attach files to events, enable automatic reminders.

Upload Photos to the Gallery

Upload photos from past troop events. Upload, download, and comment on photos in the shared Gallery.

- Uploading Photos
 - 1. Under the Gallery tab, either add a single photo by clicking "Add Photo" or create a "New Album" to add multiple photos to a single album
 - 2. If you made an album, give your album a name and click "Save"
 - **3.** In your album, click "Add Photo" and select photos from your computer and click "Open"

Post a Message on the Message Wall

Rather than communicating with long email chains, let the message wall become the place where everyone communicates by posting messages and leaving comments.

- How to Post a New Message
 - 1. Click "New Message" on the Message Wall page
 - 2. Type in your subject title and message content
 - 3. Click "Post" to add your message

Message Wall is great for - Creating discussions with group members, posting reminders, sharing documents, or photos and sharing event information.

Create Sign-ups

Sign-ups make it easy to ask for help or get feedback from the group. Anyone in your Rally can sign-up.

- How to Create a Sign-up for Group Admins
 - 1. Click on "New List" under the "Sign-Up" tab. Next, name your list, give it a description and click "Publish"
 - 2. Once your list is created, click on the list and select "New Sign-Up" in the top right corner to start adding new items
- Other Sign-up Ideas
 - 1. Voting, surveys, feedback, ride shares to events, group potlucks, surveys, volunteer, hours, or cookie assignments.
 - 2. Assign friends to items, or let them assign themselves, and click "Save" to finish.

Upload Documents to Files

End your search for email attachments. Anyone in your Rally can upload and download shared files.

- How to Upload Documents
 - 1. Click "Add File" under the file tab in your Rally or select "New Folder" to create a folder to group multiple files together
 - 2. Select the files from your computer you want to upload
 - **3.** Click "Open" to begin uploading

Invite Your Friends

Once you add your content to your new Rally, start inviting your Rally Friends.

- Invite Friends
 - Under the "Friends" tab, either click on the "invite" icon in the upper right corner or the "Invite Friends" under the navigation bar.
 - **2.** In the pop-up select how you would like to invite your friends
 - 3. Enter the required fields and click "Invite".



To request a Rally be created for your troop visit <u>gswo.org/rallyrequest</u>

Required Adult Trainings

| Training Name | Description | Who | Frequency | Where | Length (approx.) |
|---|--|---|---|--------------------------------------|---------------------|
| Troop Start-up Training | Troop Start-up Training will provide new leaders with the information needed to get your troop started or to take over a troop. Learn what girls do, how to guide your troop through their first meetings, troops safety, Product Program overview, troop finances and how to use the Volunteer Toolkit as a planning tool for your whole year. | For all new troop leaders | Once in your first 15 days as a new troop leader. | gsLearn, live virtual, 1:1 | 2 hours |
| Youth Protection Training | Youth Protection training will help volunteers understand their responsibilities as mandated reporters and learn how to identify and report suspected abuse. | All volunteers | Once in your first 15 days as a new volunteer or by 12/1/23 for returning volunteers. | gsLearn | 1.5 hours |
| Safety Beyond the Troop Meeting | This training prepares you to take your girls outside of your regular troop meeting space/location. You will review GSWO Troop Trip Approval process, how to prepare your girls for travel, additional insurance coverage possibly needed, safety, and transporting girls. | All volunteers | Once prior to meeting outside of your regular meeting space/ location. | gsLearn | 1 hour |
| CPR/First Aid | CPR/First Aid is an in-person training for at least one volunteer per troop. The certification can be tracked in gsLearn. | One volunteer per troop | Every 2 years | In Person (blended) | 3 or more hours |
| Introduction to 2024 Cookie Season and Smart Cookies | This training will give Troop Cookie Managers an introduction to the changes coming for the 2024 Cookie Season. | Troop Cookie Managers | Membership Year 2024 only | gsLearn | 10 minutes |
| Lodge Camp Training | This training is designed to prepare volunteers to use GSWO facilities, whether for meetings less than 3 hours, for the day, or overnight. PREREQ: Complete Safety Beyond the Troop Meeting training. | One volunteer per troop/ group | Once prior to using a council property | gsLearn, in person | 1 hour |
| Troop Camp Training | Participants develop camping skills to be used and taught to girls, ensuring a positive, fun, and safe outdoor experience. PREREQ: Safety Beyond the Troop Meeting and Lodge Camp Training. | One volunteer per troop/ group | Once prior to camping at a council property tent unit or camping anywhere else. | In person (tracked in gsLearn) | 6 hours |
| Financing the Fun | Learn the requirements for opening troop/service unit checking account, policies and procedures for using and tracking troop finances. (This is part of troop start-up training, it only needs to be taken once). | All volunteers on troop/ service unit bank account | Once if you are new to troop or service unit bank account. | gsLearn | 15 minutes |



Some trainings are required only once as long as you maintain your skills and don't have a gap in membership. Requirements are subject to change.

Property Reservations

Online Request

- Visit <u>gswo.org/camp</u>.
- Click on the "Our Properties" heading and select the camp you'd like to reserve.
- Scroll down and click on "Reserve Now."
- Follow the easy directions to reserve a facility or site.

Overnight Reservations

Check in is at 3 p.m.; check out is at 2 p.m. the following day.

- Members are encouraged to reserve properties online.
- It's faster and easier for you, less expensive for the council, and it's green! However, you do have the option to submit a paper form.

Holiday Closures

- Thanksgiving Break: November 23 26
- Christmas Break: December 23 January 1

Paper Request

- 1. Visit <u>gswo.org/propertyreservation</u>.
- 2. Complete the form in its entirety incomplete forms will delay placement.
- 3. Mail, fax, or deliver to the appropriate Girl Scout Center. No reservations will be taken by phone.

Note: Paper reservation requests can take up to a week or more to process and availability of your requests may change during that time.

Facility Descriptions

| Reservation Periods | Opening Date |
|--|---------------------|
| Fall Property Use (Sept. 1-Dec. 31) | May 1 |
| Winter/Spring Property Use (Jan. 1–May 31) | October 1 |
| Summer Property Use (Jun. 1–Aug. 31) | March 1 |

| Facility Descriptions | | | | |
|-------------------------|---|----------------------------------|--|--|
| Facility Type | | | | |
| Meeting Room | Office areas designed for group meetings | Year Round | | |
| Lodge | Includes some amenities (varies with properties) | YearRound | | |
| Platform Tents | Wooden platform with canvas tent and rain fly, mattresses (usually sleeps 4 with cots provided) | Mid-April through Mid-October | | |
| Adirondacks | Bunkhouses that contain 2 bunk beds (4 beds) and mattresses. | Mid-April through Mid-October | | |
| Cabins/ Glen Shelter | Facility that provides some, but not all amenities. Some cabins may not have electricity, water, or bathrooms in building but have them nearby. | Mid-April through Mid-October | | |
| Tree Houses | Three- or four-sided structures elevated above ground | Mid-April through Mid-October | | |
| Covered Wagons | Sleeping structures designed to resemble pioneer wagons (usually sleeps 5 on cots with mattresses) | Mid-April through Mid-October | | |
| Yurt | A circular structure with a wooden floor and heavy weatherproof material. There are 8 bunkbeds and matresses. | Mid-April through Mid-October | | |

| Girl Scout Center Cincinnati, 45242 | | | | | |
|---------------------------------------|-------------|-----------|-------------|--|--|
| Facility Name Capacity Type Fee | | | | | |
| Meeting Room A | 35 | Room Only | \$10 Hour | | |
| Meeting Room B | 35 | Room Only | \$10 Hour | | |
| Meeting Room C | \$10 Hour | | | | |
| Meeting Room | Free | | | | |

| Girl Scout Center Dayton, 45415 | | | | | |
|---|------------------------------|-----------|-------------|--|--|
| Meeting Room A | 66 | Room Only | \$10 Hour | | |
| Meeting Room B | coom B 36 Room Only \$10 H | | | | |
| Meeting Room C/Tree House | 102 | Room Only | \$10 Hour | | |
| Textile Room | ng Only: nax. | | | | |
| Meeting Room usage less than 3 hours: Free | | | | | |
| Climbing wall [†] *Instructor Required Contact Customer Care [†] | | | | | |
| Limited Overnight Capabilities \$90 Nigh | | | | | |

Property Reservations

| Girl Scout Center Lima, 45805 | | | | | |
|---|-------------|-----------|-------------|--|--|
| Facility Name Capacity Type Fees | | | | | |
| Conference Room A | 24 | Room Only | \$10 Hour | | |
| Conference Room B | \$10 Hour | | | | |
| Meeting Room usage less than 3 hours Free | | | | | |

| Girl Scout Center Toledo, 43537 | | | | |
|-----------------------------------|-------------|-----------|-------------|--|
| Conference Room A | 40 | Room Only | \$10 Hour | |
| Conference Room B & C | \$10 Hour | | | |
| Meeting Room | Free | | | |

| Little House Greenville, 45331 | | | | | |
|--|----|-------|--------------|--|--|
| Little House | 20 | Lodge | \$90 Night | | |
| *Lodge usage less than 3 hours Sunday - Thursday 3-9 PM: Free | | | | | |

| Camp Butterworth Maineville, 45039 | | | | | |
|--|-----|--------------|----------------|--|--|
| Beehive (A/C)* | 18 | Lodge | \$100 Night | | |
| Freedom Lodge (A/C Window Unit)* | 28 | Lodge | \$100 Night | | |
| Friendship Lodge (A/C Window Unit)* | 50 | Lodge | \$110 Night | | |
| Groesbeck Lodge* (A/C Window Unit)* | 12 | Lodge | \$80 Night | | |
| Squirrel Hollow* (A/C Window Unit)* | 12 | Lodge | \$80 Night | | |
| Seasons Lodge* (A/C Window Unit)* | 14 | Lodge | \$80 Night | | |
| Dining Hall | 148 | Day Use Only | \$30 4 Hours | | |
| Wagon Wheel | 50 | Day Use Only | \$25 4 Hours | | |
| Program Shelter | 120 | Day Use Only | \$30 4 Hours | | |
| Brownie Shelter | 50 | Day Use Only | \$20 4 Hours | | |
| *Lodge usage less than 3 hours | | | | | |

*Lodge usage less than 3 hours Sunday - Thursday 3-9 PM: Free

| Sunday ThatSaug 6 5 This 1100 | | | | |
|-------------------------------|-----------------------------------|----------------|--------------|--|
| Beeches | 25 | Glen Shelters | \$70 Night | |
| Quaker Ridge | 25 | Glen Shelters | \$70 Night | |
| Turtle Ridge | 28 | Adirondacks | \$70 Night | |
| Sassafras | 24 | Platform Tents | \$65 Night | |
| Windy Heights | | Primitive Area | \$30 Night | |
| Maple Hill | Maple Hill Teepee-Day Use Only | | \$30 Day | |
| Archery Ran | \$15 Hour | | | |
| Pool (Li | \$50 Hour | | | |
| Clin *Inst | Contact Customer Care† | | | |

| Camp Libbey Defiance, 43512 | | | | | | |
|--|-------------------------|--------------------|----------------|--|--|--|
| Facility Name | lity Name Capacity Type | | | | | |
| Administrative Building Large Room* | 75 | Room Only | \$30 4 Hours | | | |
| Administrative Building Small Room* | 50 | Room Only | \$25 4 Hours | | | |
| Anthony Lodge (A/C)* | 16 | Lodge | \$90 Night | | | |
| Blackwell Lodge (A/C)* | 16 | Lodge | \$90 Night | | | |
| Truth Lodge (A/C)* | 16 | Lodge | \$90 Night | | | |
| Environmental Center-Lodge Side (A/C)* | 26 | Lodge | \$110 Night | | | |
| Juliette Low Lodge | 32 | Lodge (2 wings) | \$100 Night | | | |
| Linden House | 28 | Lodge | \$100 Night | | | |
| Woodlands Cabins | 40 (8/cabin) | Cabin | \$105 Night | | | |
| Dining Hall | 200 | Day Use Only | \$40 4 Hours | | | |

*Lodge usage less than 3 hours Sunday - Thursday 3-9 PM: Free

| Sunday - Thursday 3-9 PM: Free | | | | |
|---|------------------------------|----------------|----------------|--|
| Frontier | 28 (4/tent) | Platform Tents | \$65 Night | |
| Sherwood | 28 (4/tent) | Platform Tents | \$65 Night | |
| Watzi | 28 (4/tent) | Platform Tents | \$65 Night | |
| Jakata | 16 | Yurt | \$80 Night | |
| Skandy | | Primitive Area | \$30 Night | |
| Environmental Center-Program Side | 80 | | \$30 4 Hours | |
| Archery Ran | \$15 Hour | | | |
| Low Challenge C | \$15 Hour | | | |
| Pool (Lif | \$50 Hour | | | |
| Clin & High *Instr | Contact Customer Care† | | | |

Contact Customer Care

For more information about council properties or with questions regarding a facility's overnight usage or amenities. †If you are interested in doing the climbing wall, high challenge course, or canoeing, please contact customer care for the necessary information to request a facilitator for these activities. Scheduling is based on availability of program facilitators, not all requests can be accommodated.

> 888.350.5090 | gswo.org customercare@gswo.org



Property Reservations

| Camp Rolling Hills Pleasant Hill, 45359 | | | | | |
|--|---------------------------------|-----------------------------------|------------------------------|--|--|
| Facility Name | Capacity | Туре | Fees | | |
| Rainbow Lodge* | 24/mats | Lodge | \$105 Night | | |
| Woodhull Lodge East* | 32 | Lodge | \$100 Night | | |
| Woodhull Lodge West* | 32 | Lodge | \$100 Night | | |
| | | s than 3 hours ay 3-9 PM: Free | | | |
| Tall Oaks | 30 (5/cabin) | Cabins | \$80 Night | | |
| Whispering Winds | 32 (4/tent) | Platform Tents | \$65 Night | | |
| Archery Rai | nge (Instructor | required) | \$15 Hour | | |
| Pool (L | ifeguard Require | ed) | \$50 Hour | | |
| | nbing Wall † ructor Required | | Contact Customer Care† | | |
| Camp Ston | ybrook V | Vaynesville, | 45068 | | |
| Honor Lodge (A/C)* | 20 | Lodge | \$110 Night | | |
| Ittman East * | 28 | Lodge | \$90 Night | | |
| Ittman West * | 28 | Lodge | \$90 Night | | |
| Pine Tree North (A/C)* | 18 | Lodge | \$110 Night | | |
| Pine Tree South (A/C)* | 16 | Lodge | \$110 Night | | |
| Barnitz Hall | 200 | Day Use Only | \$30 4 Hours | | |
| Barnitz Hall - Overnight | 24 - Mats (no bunks) | Lodge | \$40 4 Hours | | |
| Program Shelter | 120 | Day Use Only | \$30 Per 4 Hours | | |
| | 0 0 | s than 3 hours ay 3-9 PM: Free | | | |
| Cedar Crest | 32 (4/tent) | Platform Tents | \$65 Night | | |
| Maple Hollow | 36 (4/tent) | Platform Tents | \$65 Night | | |
| Red Bud | 28 (4/tent) | Platform Tents | \$65 Night | | |
| Sycamore Glen | 32 (4/tent) | Platform Tents | \$65 Night | | |
| Archery Rar | \$15 Hour | | | | |
| Low Challenge (| \$15 Hour | | | | |
| Pool (L | \$50 Hour | | | | |
| Climbing Wall ⁺ *Instructor Required | | | Contact Customer Care† | | |

| Camp Whip Poor Will Morrow, 45152 | | | | | |
|-------------------------------------|-----------------------------|----------------------------------|------------------------------|--|--|
| Facility Name | Facility Name Capacity Type | | | | |
| Cookie House (A/C)* | 20 | Lodge | \$95 Night | | |
| Evergreen - Pine (A/C)* | 24 | Lodge | \$95 Night | | |
| Evergreen -Spruce (A/C)* | 24 | Lodge | \$95 Night | | |
| Towhee (A/C)* | 12 | Lodge | \$70 Night | | |
| Troop House | 24/mats | Lodge | \$105 Night | | |
| Mary Rollins Dining Hall | 200 | Lodge | \$40 4 Hours | | |
| Grace Cullen Cabin | 24 | Day Use Only | \$15 4 Hours | | |
| Program Shelter | 120 | Day Use Only | \$30 Per 4 Hours | | |
| | | s than 3 hours y 3-9 PM: Free | | | |
| Beechwood | 36 (6/cabin) | Cabins | \$70 Night | | |
| Cedar Trail | 24 (8/cabin) | Cabins | \$70 Night | | |
| Fernwood | 21 | Cabins | \$70 Night | | |
| Woollard Tree Houses | 24 (8/cabin) | Tree Houses | \$80 Night | | |
| Conestoga Wagons | 25 (4/tent) | Covered Wagons | \$80 Night | | |
| Knoll | 28 (4/tent) | Platform Tents | \$65 Night | | |
| Sassafras | 16 (4/tent) | Platform Tents | \$65 Night | | |
| Sherwood | 28 (4/tent) | Platform Tents | \$65 Night | | |
| Aspen | 24 (4/tent) | Platform Tents | \$65 Night | | |
| Archery Ran | nge (Instructor | required) | \$15 Hour | | |
| Low Challenge | Course (Instru | ector required) | \$15 Hour | | |
| Pool (L | ifeguard Require | ed) | \$50 Hour | | |
| Climbing Wall, High *Inst | Ropes Cours | | Contact Customer Care† | | |
| Camp V | Voodhave | n Lima, 458 | | | |
| Duffy Lodge (A/C)* | 22 | Lodge | \$105 Night | | |
| Sweetbriar Lodge* | 36 | Lodge | \$105 Night | | |
| | | s than 3 hours y 3-9 PM: Free | | | |
| Program Barn | 37 | Program Space-Day Use Only | \$30 4 Hours | | |
| Shelter House | | | | | |
| Archery Ran | ge (instructor | required) | \$15 Hour | | |

Girl Scout Traditions

Juliette Gordon Low, the founder of Girl Scouts, understood how special words and signs helped girls feel like they are members of a group. Girl Scouts and Girl Guides all around the world share special signs like a handshake, a squeeze, a motto, and a slogan. These special signs overcome barriers of language and culture as they remind us of the values we live by.

Traditions

The Girl Scout Sign

The Girl Scout Sign is made when reciting the Girl Scout Promise and Law. The sign is formed with the right hand, by using the thumb to hold down the pinky, leaving the three middle fingers extended to represent the three parts of the Promise.

The Girl Scout Handshake

Another form of greeting between Girl Guides and Girl Scouts is the Girl Scout handshake. Girls raise their right hand in the Girl Scout sign and shake using their left hand, denoting friendliness and loyalty.

The Girl Scout Motto

The Girl Scout motto is "Be prepared." Girl Scouts of yesteryear learned skills for fun, but also to cope with emergencies of their times. Today, the motto reminds girls to be prepared to help others in need in their community and around the world.

Make New Friends

At the end of each Girl Scout Meeting, finish by singing "Make New Friends." Do this with the Friendship Circle and finish up with the Friendship Squeeze.

 "Make new friends, but keep the old. One is silver, the other is gold. A circle is round, it has no end. That's how long, I will be your friend."

The Friendship Circle

The Friendship Circle involves Girl Scouts standing in a circle, crossing their right arms over their left, and clasping hands with their friends on both sides.

The Friendship Squeeze

To end meetings and activities with the Friendship Squeeze, everyone gathers in the Friendship Circle. Each girl crosses her right arm over her left and holds hands with the person on either side. Once everyone is silent, the leader or a girl starts the Friendship Squeeze by squeezing the hand of the person next to her. One by one, each girl passes on the squeeze until it travels around the full circle. Some troops also tie in "Girl Scout Out," by raising their hands above their heads and slowly loosening and letting go of the hands of the persons next to them as they turn around and say "Girl Scout Out."

Girl Scout Uniforms

Girl Scouts at each level have one recommended element (tunic, sash, or vest) for the display of official pins and awards which should be worn when girls participate in ceremonies or officially represent the Girl Scout Movement. For adult members, the unifying look of the uniform is a Girl Scout official scarf or tie, worn with the official membership pins, combined with their own navy blue business attire. An adult vest is also available in the Girl Scout Shop.

The Girl Scout Slogan

The Girl Scout slogan is "Do a good turn daily." In the early days of Girl Scouting, girls tied a knot in their neckerchiefs. They could not untie the knot until a good deed was accomplished. Today, the slogan is a reminder of the many ways girls can contribute to the lives of others.

Kaper Charts

A Kaper Chart is a Girl Scout tradition for dividing up troop responsibilities among the girls. Each job or chore is called a Kaper. A Kaper Chart is a list of assignments, similar to a chore list. Examples of Kapers are cleaning up or taking out trash. Kapers can also be fun tasks like the Girl Scout Promise leader, activity helper, snack helper, and Friendship Squeeze leader. Using a Kaper system right from the start helps build leadership and ownership in troop activities to assist with group behavior management.

SWAPS

SWAPS (Special Whatchamacallits Affectionately Pinned Somewhere), the tradition of Girl Scouts exchanging keepsakes, started long ago when Girl Scouts and Girl Guides first gathered for fun, song, and making new friends. SWAPS are the perfect way for Girl Scouts to meet each other and promote friendship. Each one is a memory of a special event or Girl Scout Sister.

Quiet Sign

The Quiet Sign is a way to silence a crowd without shouting at anyone. The sign is made by holding up the right hand with all five fingers extended. It refers to the original Fifth Law of Girl Scouting: A Girl Scout is courteous. On Our Honor, Every Person. Every Voice. Therefore, Girl Scouts of Western Ohio is committed to ensuring that every girl—each and every one—has the opportunity to be her best self in Girl Scouts.

- We actively ensure that our girl membership, adult volunteers, board, and paid staff reflect the demographics of the communities we call home.
- We proactively partner with each community to understand their unique assets and needs in order to give every girl access to the GSLE (Girl Scout Leadership Experience).
- Every staff member, volunteer, and supporter plays a role to fulfill this vision.
- We continuously measure ourselves against these goals, and when we fall short, we work to live up to these statements.

I want to be inclusive; how do I make sure that happens in my troop?

- 1. Create an environment that values and respects diversity. Foster a belief in your troop that everyone benefits from having a diverse group of girls, by helping the girls be aware of and appreciate the commonalities and differences that they can and can't see.
- 2. Make sure all girls have the opportunity to fully engage in activities and have access to opportunities and information. This may mean helping girls overcome barriers to participation, adjusting activities, or even changing how you communicate.
- **3.** Model respectful ways to interact with all people. Girls learn by watching how adults interact with girls and other adults.
- **4.** Be mindful of your own biases and assumptions about others by leading with empathy and encourage girls to do the same.
- **5.** Be conscious of and avoid using generalized statements about groups or types of people and don't refer to a person based on a particular characteristic like race, gender, ability, sexual orientation, education, socioeconomic status and, religion.
- 6. Get to know the girls and their families. Remember that all families are different and keep that in mind when planning family events. Girls may have really engaged grandparents, caregivers, or other family members who should be included in important ceremonies and occasions. Also, pay attention to special holidays and cultural traditions that may conflict with troop plans or limit a girl's participation.



Getting Started

Getting Started

Chapter Overview

- Identify areas you might be able to host your troop meeting
- Discover ways to connect with troop volunteers and communicate between parents/caregivers

Getting Started with Your Co-Leader

Here are some key things to keep in mind when planning the year with your co-leader.

- Meet up to chat and get to know each other. Share individual strengths, hobbies, education, skills, interests, and work schedules.
- Make sure both troop leaders have completed their Troop Start-up Training on gsLearn.
- Review the Volunteer Toolkit together- make sure you both have access and decide who will edit or update which parts.
- Divide tasks evenly between both troop leaders. Make sure tasks are specific. Working together is better.
 - How will you initially communicate with families? Email, text, social media group, etc.
 - Who will handle the troop finances/troop bank account?
 - How will you work with your own Girl Scout?

Who will handle paperwork? (Registrations, medical forms, permission slips, etc.)

Engage adults in troop committee positions

- Who will lead meetings?
- Determine if your troop will collect dues. Have a discussion with families about dues at the parent/ caregiver meeting.
- Figure out logistics of what support you need from parents/caregiver. Delegating these tasks up front will help keep troop leaders from getting overwhelmed.
 - Can someone share a special skill?
 - Other support to think about: managing Product Program, purchasing supplies, snack, setting up outings, etc.

Setting Troop Expectations with volunteers

- Decide on the day, time, frequency, and meeting location for troop meetings.
- Create a tentative year calendar of meetings and scheduled activities, taking into consideration events the service unit has already planned. Pencil in as much information as possible, including service unit and council events. Use this calendar at your parent/caregiver meeting to discuss with families what they would like to do during the year.
- Schedule your parent/caregiver meeting.
- Discuss expectations for group and individual behavior management so it is consistent and positive behavior reinforcement is utilized. It is often helpful if leaders swap responsibility for each other's daughter while at Girl Scouts.

- Establish troop rules with the girls at their first troop meeting.
- Learn and agree how to handle conflict appropriately and consistently, while modeling the Girl Scout Promise and Law.
- All families face some time-constraints, keep communication open and work together to problem solve.
- Remember, Girl Scouts is flexible, you don't have to stick to a rigid schedule.
- Identify your troops leadership roles (i.e... who will be a coordinator and how will you communicate-See dividing responsibilities).

Communication with Troop Leaders and Families

- Communication between all involved Girl Scout volunteers, is vital to the success of the girls' experience. Having open lines of communication, working together and making sure specific roles are assigned will help the troop operate smoothly throughout the year. Remember, teamwork can be difficult at times but the end result of your hard work makes Girl Scouts an excellent experience for the girls and their families!
- **Communication with Families:**
 - Introduce yourselves by email or phone and invite each family to the parent/caregiver meeting (suggested to do this within first two weeks of becoming an approved volunteer). It's important for families to understand your expectations and be involved in supporting the troop.
 - Find troop member contact details on the My Troop Tab of the Volunteer Toolkit. Determine how you would like to host your parent/caregiver meeting, either in person or via Zoom, by asking what works best for families.

Troop Meetings

As a troop leadership team, work together to determine meeting day, time, and location. Consider the girls in your troop:

- Do they all attend the same school?
- What is the most central or convenient location for all?
- What is the best time of day for the meeting for girls, co-leaders, and parent/caregiver support?

The meeting place needs to provide a safe, clean, and secure environment that allows for the participation of all girls. Consider meeting rooms at schools, houses of worship, libraries, community buildings, childcare facilities, and local businesses. For teens, rotating meetings at coffee houses, bookstores, and other places girls enjoy spending time is an option. Below are a few things to keep in mind when choosing a location.

- **Safety:** Safe, secure, clean, properly heated and cooled, free from hazards with all exits clearly marked
- · Facilities: Sanitary and accessible restrooms
- Accessible: Accommodate girls with disabilities and their caregivers

- **Cost:** Free to use
- Availability: Average troop meetings range between 1-2 hours, twice a month; some troops choose to meet weekly

Make a list of possible locations. Then call to check on availability and confirm the meetings. Staff and local volunteers in your service unit can help provide suggestions if needed.

Meeting Location: Meeting Day/Time:

Certificate of Insurance

When reserving troop meeting space, volunteers may be asked to provide a certificate of insurance to verify Girl Scout liability insurance coverage. Most schools already have these on file; check with the council to confirm. You may submit the Request for Certificate of Insurance online on the council website at gswo.org/insurancerequest. Certificates will be sent directly to the location within two weeks.

Don't forget to update your troop meeting information in MyGS once you confirm your meeting details! Log in and select My Account > My Troops, select your troop, and edit the meeting details. You can also visit gswo.org/troopmeetinginfo or contact Customer Care at 888.350.5090 to submit changes.

Troop Committee Sign Up

Typical Committee Structure

Troop committee members may include parents/caregivers, adult family members, Girl Scout alums, or community members. Consider volunteering for one of the positions below.

Troop Leaders (2)

- Plan meetings
- Help girls have fun with a purpose
- Keep people safe
- Manage troop finances
- Use the Girl Scout Leadership Experience (GSLE)

Troop Assistants

- Support troop leaders
- Plan and implement badges and program activities
- Manage troop finances
- Chaperone outings and field trips



Troop Cookie Manager

- Help the troop have a successful Cookie Program
- Manage troop cookie funds
- Gather permission forms
- Help girls set and achieve goals

Fall Product Manager

- Help the troop have a successful Fall Product Program
- · Manage troop funds
- Gather permission forms
- Communicate with caregivers

Additional Roles

- Treasurer Camping
- Driver
- First-Aider

Top 5 Advantages to Organizing a Troop Committee

- 1. Don't burn out. Sometimes people take on too much; reduce stress by sharing the load.
- 2. Every super hero needs a sidekick. Lean on your co-leader for help.
- 3. Busy adults can help with what they are good at and enjoy, which can be less time commitment. Utilize ways adults can support the troop to identify their areas of interest.
- 4. Allows adults to give back to their community.
- 5. A girl gets special time with her adult.



Engaging Family Support to Create Your Troop Committee

Parents/caregivers want what is best for their girl, but can be particular with what they do with their time and money. Keep in mind that time and funds are limited for many. Ask all families for help in creating your troop committee by delegating your troop tasks. Families don't all look the same, so consider the entire family—any caregivers or guardians, adult siblings, aunts, uncles, grandparents, etc.

Things to Consider Before You Ask for Help:

- What is the time commitment?
- Do you expect all parents/caregivers to be registered members?
- Be upfront about expectations—for you, the troop, and the families
- Identify individual talents and skills and utilize them
- Don't just focus on moms/women

Making the Ask

The most important thing is to just ask for help! Utilize **Ways Adults Can Support the Troop Handout** found in Forms and Documents section and <u>gswo.org/formsanddocs.</u>

- Try using a sign-up platform such as Sign-up Genius or Rallyhood to help fill slots where support is needed. This helps adults make commitments that fit their schedule.
- Try asking one-on-one for adult support. It's hard to say no when you are specifically asked. For example: We need someone to help coordinate this...
- Tell them why you think they would be good at a particular task.

Best Practices

- Use the VTK to send follow-up emails with what the girls will be doing in the next meeting and other reminders you need to share.
- Set up the expectations for communications and communicate clearly. Identify communication preferences—Facebook group, text thread, emails, etc.
- Make a schedule or sign-up sheet and bring it to your parent/caregiver meeting.
- Set boundaries: sometimes it may be best for the girl and their parent/caregiver to not work together. It might be best for the parent/caregiver to help in a different way to provide the girl with the most enriching experience possible.

- Show the value of Girl Scouts.
- Be inclusive. Look beyond the parent/caregiver!
- Set expectations and review the outcomes.
- Remember to celebrate success often. Girl Scouting should be fun for adults, too!
- Check in with your troop committee often on progress and re-evaluate as needed.
- At the end of the year, plan an evaluation meeting to assess progress, successes, and challenges.

Resources to Engage Families in the Girl Scout Experience:

- VTK Resource Tab: Family Hub
- VTK Parent View: Caregivers can see the year plan, what girls are working on, and access the Resource tab.
- GSWOBlog: look for the "parent" category
- Find Her Wow: Upcoming Events emails from GSWO
- Fall Product and Cookie Program Family Guides: sent the 2nd Sunday of the month

Troop Communication

There are many ways to communicate with your troop to provide the best experience possible for Girl Scouts and their families. Below are a few ideas for successful communication. Determine the best communication methods with your troop's families.

Key items to include in communications:

- Troop meeting information, updates, and/or changes
- Volunteer opportunities/support needed
- Reminders
- Sharing troop experiences (make sure you have a photo release for photos)

• Upcoming events and activities

Communication Points

We suggest choosing at least two forms of communication with families.

- Email: You can send out short or detailed messages. Some troops even put together a troop newsletter to share. Remember, the Volunteer Toolkit can be used to send out emails to all families.
- Facebook: Many parent/caregivers are on Facebook. Using groups on Facebook is a great way to share updates on your troop happenings! Make sure the group is set up as a private/closed group.
- **Rallyhood:** Connect with your families on Rallyhood, our all-in-one communication and collaboration platform! You can post updates, share photos, do sign-ups and polls, and more. Complete this form to request a Rally created for your troop at <u>gswo.org/rallyrequest</u>.

- **Texting or Texting Apps:** Texting or texting apps can be used for short messages, reminders, text alerts, and more!
- **Parent/Caregiver Meetings:** Parent/caregiver meetings can be scheduled any time throughout the year. Consider planning parent/caregiver meetings at the end of the girls' meetings. These meetings can happen as frequently as you would like and are typically 10-15 minutes.
- **Family Events:** Family events are a great way to connect! Have the girls plan at least one event a year, such as a presentation, play, ceremony, family picnic, or other activity.
- Phone Calls: Phone calls help make personal connections while sharing troop information, fostering conversation and needed clarification. This is also a good time to make a specific ask for support, if needed.

Please keep in mind not everyone is technologically savvy and some may not regularly check technology methods. That's why face-to-face meetings and phone calls are also beneficial.

Communication is an integral part of building a strong troop committee to ensure the girls are supported by caring adults working together. Make sure to regularly share the needs of the troop and be specific when asking adults to help. Troop volunteers must complete member registration, background checks, and any necessary trainings.



Parent/Caregiver Meeting

Preparing for Parent/Caregiver Meeting

Having a parent/caregiver meeting is paramount to your success in leading the troop. It is a great opportunity to ask parents and other caregivers for their support throughout the troop year. All parents/ caregivers are encouraged to play an active role with their girl's troop! If they will be working directly with girls, they need to register in a volunteer role with the troop.

Parent/Caregiver Meeting Overview:

- Welcome and Introductions
- Discover the Girl Scout Difference
- Family as Part of the Formula

- Get Them Hooked on Helping
- Money Matters
- Wrap It Up

Suggested Material List:

- Contact list for interested girls
- Troop contact list from the Volunteer Toolkit
- Pens and paper for writing
- Girl Medical History and Release Form: One per girl or adult troop committee member
- Troop and Parent/Caregiver Agreement: One per adult
- Snack sign-up sheet with dates of meetings listed

- Supply donation sheet: Include supplies that your troop need to get started (if applicable)
- List of meeting dates (if known): One per adult
- Family participation Ways Adults Can Support the Troop: Two pages - one per adult
- Online Registration link: <u>mygs.girlscouts.org</u>
- Girl and Adult Paper Membership forms (for those who do not have internet access)



For more information and preparation tools, check out the "Intro Meeting" plan in the Volunteer Toolkit.

New Troop Startup Guide | Page 27

Parent/Caregiver Meeting Agenda

Suggested Meeting Length: 30-60 minutes. While you're welcome to put your own unique spin on this meeting, following the format below will ensure the most relevant information is communicated clearly and that everyone's on the same page.

Overview

As Parents/Caregivers Arrive

Have parent/caregiver complete the Girl Medical History and Release Form for their girl.

Welcome and Introductions

- Introduce yourselves and share why you volunteer your time with Girl Scouts. Go over your troop number, dates, times, frequency, and location of upcoming meetings.
- Have caregivers introduce themselves, their history with Girl Scouts, and share expectations for this year of Girl Scouting.

Discover the Girl Scout Difference

- Explain our mission as well as the Girl Scout Promise and Law (if girls are in attendance, teach Girl Scout Promise)
- Discuss how our girl-led, hands-on, collaborative program helps girls take risks, dream bigger, and gain important skills, all while having fun and making friends.
- Share an overview of options available to plan your year including which badges, Journeys, special trips, and outdoor adventures the troop can select.

Family as Part of the Formula

- Explain how you'll be engaging parents/caregivers in their girl's Girl Scout lives by keeping them in the loop on what the girls are doing and learning during each meeting.
- Discuss the troop communication methods and policy. Ask how best to reach the parent/caregiver.
- Encourage them to let their girl "be the expert" at home, explaining or teaching a new skill she's learned to the rest of the family.
- Let them know there will be special events throughout the year for families to share with their girl and celebrate all they're achieving with the troop
- Have each parent/caregiver complete the Troop and Parent/Caregiver Agreement found in Forms and Documents section.

Get them Hooked on Helping (10 min.)

- Using the **Make Her Experience Memorable** guide from the Volunteer Toolkit, point out that spending just a little time to help can make a big impact.
- Secure adults to help with organizing and managing the calendar for troop snacks, the carpool schedule, or other activities that can take as little as 15 minutes per week. Utilize the **Ways Adults Can Support the Troop** form located in the Forms and Documents section.
- Encourage caregivers to consider other leadership opportunities listed. Emphasize that their help is wanted and needed.

Money Matters (10 min.)

- Outline costs to parents and caregivers. Explain that troop activities and other supplies (uniforms and Girl Scout Handbook are optional but recommended) are supported through troop dues and money-earning activities like the Fall Product Program and Girl Scout Cookie Program.
- Explain dues expectations and how they'll be used to support the troop.
- If participating in the Girl Scout Cookie or Fall Product Program, explain how money raised benefits the troop, and briefly go over the five critical skills girls will develop in the process (found in the Product Program section).

Wrap It Up (10-15 min.)

- Make sure everyone has your phone number and email, knows the troop number, and has all the information about the next troop meting (date, time, location, and any supplies the girls will need to bring).
- Ask for donation of items to get the troop started for the year.
- Collect forms, then leave time for questions, concerns, and to get to know people better.
- If girls are in attendance, invite girls and caregivers to form a circle, cross arms, and then join hands. Then, close the meeting with a Friendship Squeeze.

Please Note:

All adults helping with the troop need to be registered members. Most troop volunteers register as troop assistants. Upon registering as a volunteer, they will be emailed a link to complete a background check at no cost.

Chapter Overview

- Review and plan your first troop meeting
- Know safety precautions to take with your troop
- Learn the basics of troop management

Planning Your First Troop Meeting

Learn with your girls. Each Girl Scout meeting provides an opportunity to explore new worlds and learn new skills. Keeping activities girl-led also means that at some point, the girls will want to earn a badge or complete a project in a subject unfamiliar to you. But don't let that hold you back! Be open with the girls when you don't know something and become their partner in learning more. You'll show them that learning is a lifelong process and with an open mind, they can overcome any challenges that come their way.

It doesn't need to be perfect. Did an activity run over time? Or maybe a field trip didn't go according to plan? Take a deep breath, roll with the changes, and have fun! The girls aren't expecting perfection from you: your time, attention, and guidance are the best part of your leadership. We teach girls it is okay to F.A.I.L. (First Attempt In Learning), and it's good to model this as well.

Start-Up Activity (5-10 minutes)

This is a time to greet all of the girls and their family members before the meeting officially begins. Have an easy, self-directed activity ready to engage girls. This could be as simple as coloring pages, journaling, or talking with one another. Before the opening ceremony, be sure to take attendance.

Opening Ceremony (10-15 minutes)

Each troop decides how to open meetings. Most begin with the Girl Scout Promise and Law, a simple flag ceremony, song, game, story, or other activity decided on by the girls (5-10 minutes). Tip: Making an agenda on a piece of poster board can help the girls know what to expect. As the girls progress, they can be in charge of preparing the agenda.

Business Meeting (10–15 minutes)

This is a time for announcements, collecting dues, planning future meeting activities, Kaper assignments, voting, and other troop business. This section of the meeting is very important for the girls to learn how to lead, influence others, and communicate feelings or opinions. Little by little, allow the girls to take more responsibility for the business of the troop. *Depending on how much you have to discuss, this section can also be a part of your ending.*

Activities (30-45 minutes)

During this section of the Girl Scout meeting, girls get a chance to build skills, try new things, explore their interests, and work cooperatively with others. As the girls progress, you will begin to get insight into their interests. Make sure you always ask for their ideas and input. You will also pick up good ideas from other leaders when you attend the regular service unit meetings.

Snack & Clean Up (10–15 minutes)

Snacks are an optional part of Girl Scout meetings. If you decide to have one, after girls finish their snack, have them clean up: pick up trash, push in chairs, sweep the floor, put away supplies, etc. Then ask them to come back to the group or their chairs for the next activity.

Closing Ceremony (5–10 minutes)

This is a time to emphasize the accomplishments of the meeting, remind the girls what is coming up, focus on personal goals, help girls feel part of a tradition, and end on a calm and positive note. Many troops like to close the meeting with a traditional Friendship Circle, where the girls stand close together and hold hands with their arms crossed right over left.



<u> First Meeting Checklist:</u>

- 1. Cover the basics. Review the details about when and where the meeting will take place and make sure parent/ caregivers are aware.
- 2. Get ready. Use the Volunteer Toolkit to verify your troop roster and email parent/ caregivers. This might be a great time to ask parent/ caregivers to provide you with any needed items, such as "Health Information and Release" form, troop dues, and money for uniforms.
- **3.** Know the agenda. Refer to this page and the Volunteer Toolkit sample meeting agenda.
- 4. Review and practice your agenda. You'll feel calmer during the actual meeting and ready to make adjustments as needed.
- 5. Prepare for fun! When the girls and parent/caregivers see that you're prepared for the meeting and ready to have a great time, they'll follow your lead!

Meeting Planning

Suggested Materials for all Meetings:

- □ Meeting Plan from VTK
- Supplies Listed in Meeting Plan
- □ Promise and Law Poster
- □ Girl and Adult Registrations
- □ Snacks (if needed)
- □ Girl Medical History and Release Form
- □ Songs and Game Ideas
- □ First Aid Kit

The Volunteer Toolkit provides an editable year plan to customize your year and the activities for each meeting with your girls. Some leaders will solely use the VTK for their planning needs, while others prefer printed resources. Either is fine. That being said, many troop leaders use the basic structure outlined on the previous page. This model is meant to create a natural flow for the meetings and provide a balance of fun, learning, responsibility, and accomplishment.

Use the Volunteer Toolkit and/ or the template on this page to plan your first meeting.

| Badge/ Journey: | Date: | |
|--------------------|-------|--|
| Location: | Time: | |

| Don't forget the three Program Processes 1. Girl-Led 2. Cooperative Learning 3. Learning By Doing See page 8 for more information! | Activity: | Supplies: | Time: |
|---|-----------|-----------|-------|
| Start-Up Activity | | | |
| Opening Ceremony | | | |
| Business Meeting | | | |
| Activity | | | |
| Activity | | | |
| Activity | | | |
| Snack and Clean Up | | | |
| Closing Ceremony | | | |

Girl Scout Safety

The safety and well-being of girl and adult members is our highest priority. As a volunteer, it is imperative to know and understand the safety policies and procedures in place, where to look, or who to ask for more information when necessary. Listed below are some of the main resources you can use to find safety policies.

Volunteer Essentials

A guide to all the policies and procedures including safety. A printed copy is provided to every troop each year or a digital copy can be found at <u>gswo.org/volunteeressentials</u>.

Safety Activity Checkpoints

This is a resource that provides safety standards and guidelines for Girl Scout approved activities. We suggest before planning an outing with your girls, such as camping, horse back riding, parades, swimming etc., you reference Safety Activity Checkpoints (SAC) for policies on how to prepare. SAC can be found at <u>gswo.org/SAC</u> or on the VTK. For more training on safety, complete the Girl Scouts Safety Learning Path on gsLearn.

Safety Considerations for New Leaders

- Check out gswo.org for General Safety Guidelines
- Keep caregivers informed. Communicate regularly about troop meetings and activities. Use permission slips anytime the troop is doing anything out of the ordinary.
- Girls are never alone! Girls should always use the buddy system and be accompanied by two approved adults at all times.
- Adults are never alone with girls! At least one troop leader and either another troop leader or a troop assistant should be present any time girls are together.
- Be prepared. Have a first aid kit, non-emergency number of local law enforcement, and charged cell phone on hand, just in case you need it.
- Know your surroundings! This goes for both the regular meeting place and when venturing out with the troop and applies to both people and places. Assess any risks that might be present and take appropriate action.
- See Forms and Docs for additional guidelines that could be added.
- Ensure safe overnight outings. Prepare girls to be away from home by involving them in planning, so they know what to expect. Do not have men sleep in the same space as girls and women. During family or caregiver-daughter overnights, one family unit may sleep in the same sleeping quarters in program areas. When caregivers are staffing events, daughters should remain in quarters with other girls rather than in staff areas.
- Report abuse! Physical, verbal, emotional, and sexual abuse of girls is forbidden. Follow Girl Scouts of Western Ohio's guidelines in Volunteer Essentials for reporting concerns about abuse or neglect that may be occurring inside or outside of Girl Scouting.

- Create an emotionally safe space. Adults are responsible for making Girl Scouting a place where girls are as safe emotionally as they are physically. Protect the emotional safety of girls by creating a team agreement and coaching girls to honor it. Agreements typically encourage behaviors like respecting feelings and opinions; resolving conflicts constructively; and avoiding physical and verbal bullying, clique behavior, and discrimination.
- Role-model the right behavior. Never use illegal drugs. Don't consume alcohol, smoke, or use foul language in the presence of girls. Do not carry ammunition or firearms in the presence of girls or on Girl Scout property unless participating in a councilapproved marksmanship program
- Promote online safety. Instruct girls never to put their full names or contact information online, engage in virtual conversation with strangers, or arrange in-person meetings with online contacts. On group websites, publish girls' first names only and never divulge their contact information. Teach girls the Girl Scout Internet Safety Pledge located on GSUSA's website and have them commit to it.
- Keep girls safe during money-earning activities. Girl Scout Cookies and other council-sponsored product programs are an integral part of the Girl Scout program. During Girl Scout product programs, you are responsible for the safety of girls, money, and products. In addition, a wide variety of organizations, causes, and fundraisers may appeal to Girl Scouts to be their labor force. When representing Girl Scouts, girls cannot participate in moneyearning activities that represent partisan politics or are not Girl Scout-approved product programs and efforts.

Transporting Girls

Transporting Girls

Girl Scouts are naturally curious about the world around them. As girls begin to experience adventures in Girl Scouts and see the possibilities, they want to explore their world, which requires transporting them in personal vehicles. Girl and adult safety is our highest priority. When transporting girls, there are specific guidelines that must be followed to ensure a safe and fun trip.

Girl Scout Driver Requirements

- You are currently a registered and background checked GSWO Troop Leader or Troop Assistant
- You are 21 years or older
- You have a current and valid driver's license, with good driving record
- You have auto insurance that is compliant with state law
- · Girls do not transport other girls
- Group traveling consists of at least two unrelated approved adults (one female), whether you're driving one or more vehicles

- You do not transport girls in the bed of a truck
- You have working seat belts and they are worn by every person in the vehicle
- · Girls under 12 years old sit in the back seat
- Avoid driving when tired or taking medications that make you drowsy
- Follow all state laws when driving, including but not limited to: following the speed limit, not using electronic devices, and having headlights on while using windshield wipers

Girl Scouts of Western Ohio's insurance carrier has provided the following chart to determine whether an individual is eligible to serve as a troop driver. Should a driver's record fall outside of the acceptable number of accidents or violations, according to the chart below, that individual is required to personally and privately decline any requests to drive for a Girl Scout Activity.

| # of violations within past 3 years | # of at-fault accidents within past 3 years | | | |
|-------------------------------------|---|-----|----|----|
| | 0 | 1 | 2 | 3 |
| 0 | Yes | Yes | No | No |
| 1 | Yes | Yes | No | No |
| 2 | Yes | No | No | No |
| 3 | No | No | No | No |
| 4 | No | No | No | No |

Girl Scout Driver Tips and Expectations

- Make sure to have destination address, road map/ GPS, first-aid kit, and a flashlight in the car.
- Ensure your vehicle is in good working condition. Check your lights, signals, tires, windshield wipers, horn, and fluid levels before each trip and periodically through long trips.
- Make sure necessary documents are up to date, including but not limited to: driver's license, vehicle registration, any state/local inspections, and insurance coverage. In each vehicle girls and adults are traveling in, ensure you have Girl Medical Health History and Release Form and Permission Slip.
- Plan rest stops every few hours. When driving with multiple cars, pre-arrange stop locations. On long trips, arrange for relief drivers and avoid driving for extended periods at night.



If driving on a trip over 100 miles from the troop's meeting place or participating in a high risk activity, a Troop Trip and Activity Notification Form must be completed, and drivers must provide their license number and expiration date on this form. For more information, please reference Safety Activity Checkpoints, Volunteer Essentials, and the Troop Trip Training Manual.

Girl Scout/Adult Ratio

Knowing How Many Volunteers You Need (Ratio)

Girl Scouts girl/adult ratios show the minimum number of adults needed to supervise a specific number of girls. These supervision ratios were devised to ensure the safety and health of girls—for example, if one adult has to respond to an emergency, a second adult is always on hand for the rest of the girls. Adults must be registered and approved volunteers.

| | Group Meetings | | Events, Travel, and Camping | |
|---|--|---|--|---|
| | Two unrelated adults (at least one of whom is female) for this number of girls: | Plus one additional adult for each additional number of this many girls: | Two unrelated adults (at least one of whom is female) for this number of girls: | Plus one additional adult for each additional number of this many girls: |
| Girl Scout Daisies (K-grade 1) | 12 | 6 | 6 | 4 |
| Girl Scout Brownies (Grades 2-3) | 20 | 8 | 12 | 6 |
| Girl Scout Juniors (Grades 4–5) | 25 | 10 | 16 | 8 |
| Girl Scout Cadettes (Grades 6–8) | 25 | 12 | 20 | 10 |
| Girl Scout Seniors (Grades 9-10) | 30 | 15 | 24 | 12 |
| Girl Scout Ambassadors (Grades 11–12) | 30 | 15 | 24 | 12 |





New Troop Startup Guide | Page 33

Girl Scout Year at a Glance

Below are key dates and Girl Scout traditions to note as you plan your Girl Scout year. Keep in mind each troop is different (since the troop activities should be planned by the girls). The role of the troop leadership team is to make sure girls have the chance to safely become changemakers, trailblazers, explorers, and leaders alongside their sister Girl Scouts.

Fall

- Fall Product Program is a great way to earn startup funds for your troop and build valuable skills.
- October 31: Celebrate the birthday of Juliette Gordon Low.

Winter

• **Participate in the Girl Scout Cookie Program**, it's a great way to earn money and develop financial skills.

• Register for Summer Camp. For more info,

- February 22: Participate in World Thinking Day. Honor our international Girl Scout and Girl Guide sisters by remembering that GSUSA is a part of a global community. Visit girlscouts.org/worldthinkingday.
- visit <u>camp.gswo.org</u> in January.

Spring

- Girl Scout Week: Celebrated each March. This week, celebrated Sunday through Saturday, always includes the Girl Scout birthday (when Juliette Gordon Low officially registered the first troop) on March 12.
- Girl Scout Sunday and Girl Scout Sabbath: Provides an opportunity to attend a place of worship and be recognized as Girl Scouts. Celebrated the Sunday and Saturday of Girl Scout Week.
- Court of Awards Ceremony: Celebrate awards with a girl-designed ceremony. Ending the troop year with a gathering is a great way to reengage parents/caregivers and share the girls' successes. If your troop is moving to a new grade level in the fall, this ceremony may include bridging. Learn more at <u>gswo.org/bridging</u>.
- Membership Renewal: Late spring is a great time to register for the coming year. There are often incentives associated with early registration. Membership renewal opens April 1.

Summer

- June 30: Troop Financial Report due.
- Enjoy the Summer. Many troops take the summer off, but that doesn't mean you have to. It's a great time to take a trip or enjoy the outdoors.
- Attend Camp. Girls can attend summer camp as a troop, on their own, or with a friend.
- Start planning for next year. How will you engage your girls? Are their schedules getting busier? How will the troop team make sure girls still have room for Girl Scouting?



Want to grow your troop? Girl Scouts is all about doing things with other girls. You can invite a friend to Girl Scouts anytime of the year. Have a party where the girls can invite their friends, or talk to your service team or council staff member for more ideas. Girls who invite a friend to be a Girl Scout will earn an awesome patch. Visit <u>gswo.org/invite</u> to complete the Invite a Friend form.

Guiding Your Troop

Troop Governance

Daisy

The Daisy Circle is the planning portion of troop meetings, where decisions for the troop are made. In the circle, girls learn communication and decision-making skills by participating in a large group discussion. The Daisy Circle can begin or end a meeting and is recommended to only last 5–15 minutes.

Brownie

The Brownie Ring is similar to the Daisy Circle, but girls are taking on more decision-making responsibilities. The Brownie Ring can begin or end a meeting and is recommended to only last 5–15 minutes.

Brownies need to understand how decisions are made and will need a set of rules to follow. Establish a structure for your discussion time such as:

- Using a "talking stick"—pick an object and the person holding it is the only one who should talk.
- Teaching the quiet sign—when someone raises their right hand, everyone must do the same and become quiet.
- Establishing the troop rule that nobody criticizes any ideas that anyone offers to the group.
- Leaders can prepare a list of choices for girls to choose from or have the girls generate ideas themselves.
- Pictures, charts, Girl Scout Journey books, and other materials are great decision-making aids for Brownies.

Junior through Ambassador

The Patrol System is one of three common forms of government used for older Girl Scout troops. In the Patrol System, girls learn communication and decision-making skills by participating in smaller group discussions and then selecting a lead to represent their group. Girls are divided into small groups of four to six, called patrols. Each patrol can choose a patrol name, a symbol, a patrol lead, and assistant patrol leaders. Members of the patrol rotate as leaders so that everyone has an opportunity throughout the year.

Conflict Management

Things to consider when mediating a conflict within your troop:

- · Maintain respectful, open communication with all parties throughout problem-solving
- · Circle back around to how the girls are representing the Girl Scout Promise and Law
- Put it in writing! All parties should agree to the solution and the time frame as well as what next steps will be taken if the solution proves ineffective
- GSWO encourages the problem-solving of concerns to occur with the parties most directly involved in the situation, but there are times when council staff assistance is necessary. This may include:
 - The safety and well-being of the girls and their assets are at risk
 - The safety and well-being of adult volunteers, parents/caregivers, or community members are at risk
- Problem-solving attempts with parties directly involved were unsuccessful
- The initial issue or concern has escalated in seriousness or urgency

Troop Agreement/Girl Code of Conduct

It is important to establish rules for the troop at the beginning of the Girl Scout year. This is a great opportunity to utilize the Girl-Led process. With guidance from the troop leaders, let the girls establish their own list of rules for the troop. Remember to include how the troop will handle disciplinary actions when the need arises. Once the rules have been established have the girls complete their Girl Code of Conduct agreeing to follow the Girl Scout Promise and Law and the Troop Agreement.

Product Programs

Chapter Overview

- Understand what the Product Programs are and the five skills girls will learn
- Get an overview of the Fall Product and Cookie Programs
- Learn the importance of Troop Product Program Managers and what they do

Product Program

Do you remember what it felt like as a kid to host a lemonade stand? Or maybe you had a bake sale at your school? Or held a car wash to raise money for a local organization? That feeling of accomplishment, earning your own money through hard work is what our Girl Scouts feel when they participate in the Product Programs. Not only are they earning money for their troop, but they are also learning how to cultivate an entrepreneurial mindset and be the leaders of tomorrow.

Did you know?

76% of girls

are interested in starting their own company?

78% of girls

are interested in becoming an entrepreneur in the future?

84% of girls

want to lead a cause or campaign for something they believe in?

Girls with entrepreneurial mindsets are:

- Confident in their abilities
- Socially conscious problem-solvers

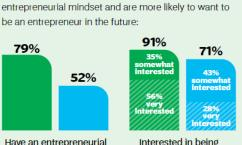
- Innovative and flexible thinkers
- Challenge-seekers and risk-takers who learn from setbacks
- Collaborative teamsters

Curious learners

What is an Entrepreneurial Mindset?

Girls with an entrepreneurial mindset have a set of skills or qualities—like curiosity and confidence—that we know are linked to entrepreneurial success. Girl Scouts' definition of entrepreneurial mindset merges innovation and strategic risk taking with a focus on social impact and collaboration. Participating in the Product Programs will help girls develop this way of thinking!





Girl Scouts are more likely than other girls to have an

Interested in being an entrepreneur

Non-Girl Scouts

These differences hold true even when controlling for education, family income, and girls' ages.

mindset

Girl Scouts

The Girl Scout Difference

Girl Scouts particularly shine when it comes to community problem solving, innovation (e.g., ideas about how products, services, or processes could be improved), social capital (e.g., knowing how to link with others who can help them achieve their goals), and using failure as an opportunity to learn.

Girl Scouts have had more opportunities to do the types of activities that support entrepreneurship. On average, Girl Scouts were two times as likely to have done entrepreneurial activities than other girls.

Through Girl Scout experiences, girls develop the attitudes, skills, and behaviors they need to succeed in life, giving them the courage to fail and keep trying, the tools to create an independent future, and the power to do good in the world.

Product Programs

Five Skills and Entrepreneurship Skills

The Girl Scout Product Programs are so much more than a way for your troop to earn money —they are programs that give girls the skills they need for a lifetime of success! There are five key skills that girls learn and develop by participating in the program. Girls learn the five skills by participating in our Fall Product Program and our Cookie Program, but we also know that as a girl progresses through her entrepreneurship experience, those skills are developed in various ways. We certainly recognize not every girl aspires to be an entrepreneur, but the Fall Product Program and the Cookie Program can help girls develop valuable skills which will benefit her in the future, no matter what career path she chooses!



Goal Setting

Girl Scouts learn how to set goals and create a plan to reach them. Girls set Fall Program and Cookie Program goals, and with their troop, create a plan to reach them. This matters because girls need to know how to set and reach goals to succeed in school, on the job, and in life.

Money Management

Girl Scouts learn to create a budget and handle money. Girls develop a budget, take orders, and handle customers' money. This will help them learn money management—from their lunch money to their allowance and future paycheck.

Decision Making

Girl Scouts learn how to make decisions on their own and as a team. Girls decide how to participate, how to market their sale, and what to do with their earnings. As they make many choices (big and small) throughout the program, they will learn important decision-making skills that will help them throughout their lives.





People Skills

Girl Scouts find their voices and build confidence through customer interactions. Girls learn how to talk (and listen) to their customers. These people skills help them do better with group projects, sports teams, on the playground, and later at work.

Business Ethics

Girl Scouts learn to act ethically, both in business and life. Girls act honestly and responsibly during every step of the Fall Product and Cookie Programs. This matters because employers want to hire ethical employees—and the world needs ethical leaders.

Product Programs

What are the Girl Scout Product Programs?



Fall Product Program

Everyone knows we sell cookies in the winter, but did you know we also sell goodies in the fall? Our Fall Product Program gives troops a chance to earn startup money without having to wait until the Cookie Program begins in the winter. Troops made an average of \$155 in troop funds from the Fall Product Program last year. The Fall Product Program gives girls the opportunity to sell candy, nuts, and magazines to people they know personally to raise proceeds that help fund their next adventure.



Girl Scout Cookie Program

Did you know that the Girl Scout Cookie program is the largest girl-led entrepreneurial program in the word? Its true! When your girls sell Girl Scout Cookies, they're doing more than helping their customers stock up on delicious treats (and having lots of fun.). They're doing it with a goal in mind—a goal to power new, unique, and amazing experiences for themselves and their troop all year long. Troops made on average \$1,496 in troop funds from the 2023 Girl Scout Cookie Program!

| | Fall Product Program | Cookie Program |
|--|----------------------|-----------------|
| Qualities of the Product Program | October - November | January - March |
| Girls can participate digitally | X | x |
| Girls can use a paper order card | х | х |
| Girls sell to friends and family | Х | х |
| Girls have opportunity to sell to public via booths and walkabouts | | x |
| Girls sell nuts, candy, magazines, and personalized products | x | |
| Girls sell the iconic Girl Scout cookies | | x |

Identifying a Troop Fall Product Manager and Troop Cookie Manager

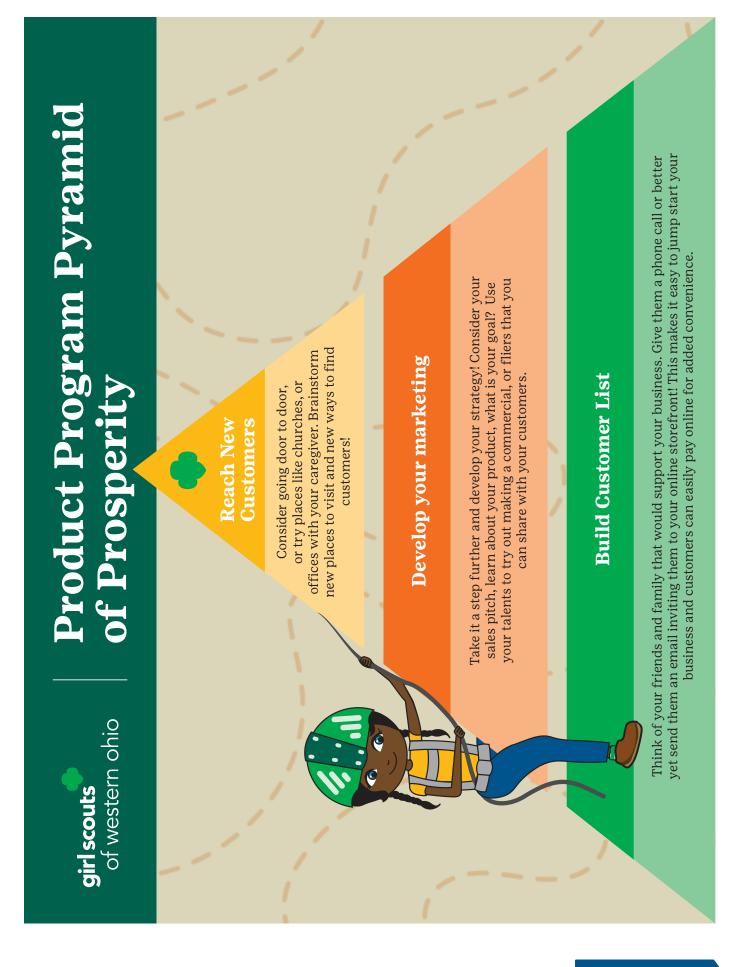
Your first step to getting started in the Fall Product Program and Cookie Program is to identify a Troop Product Program Manager to handle one or both of the programs. Identifying this piece of your troop committee is important to your troop success. **A good Troop Product Manager is...**

• Reliable

Have basic math and computer skills

• Organized

- Able to hold themselves accountable to deadlines
- Able to communicate effectively with caregivers
- A champion for girls!



Financing the Fun

Chapter Overview

- · Learn how to identify signers on a bank account
- Identify steps to opening a troop checking account
- Know when to complete the GSWO Bank Information Form (<u>gswo.org/bankform</u>) and end-of-year Financial Report in the VTK.
- Know what financial records to keep as a troop leader
- Know opportunities for troop funding: Product Programs, troop money earning, troop dues, etc.

Who Should Manage Troop Funds

- Troop Leaders and Troop Assistants: Only registered and approved volunteers (unrelated and not in the same household) in these two roles can handle or manage troop funds, and at least one of the volunteers needs to be a troop leader.
- **Girls:** Involve the girls as much as their grade level and skills/abilities allow. After all, it's their money!

Managing troop funds includes: being a signer on the troop checking account, ensuring bank account balances and expenditures align, reconciling account with monthly statements, deciding with the girls how to spend the troop money, helping a troop's participation in the Fall Product Program and/or the Cookie Program, and handling troop money in any way.

Should mismanagement be reported, a troop financial audit may occur and the signers on the account may be held accountable for any lost or stolen funds and overdraft fees. All Girl Scout troops are required to have a troop checking account.

Opening Your Troop Checking Account

New troops are required to establish the troop checking account within 30 days of your first troop meeting with girls. This will allow troops to be prepared when there is money to deposit from troop dues, product programs, or troop money-earning activities. Girl Scouts of Western Ohio's standard requires all troops to open a checking account. The council's recommended bank for troop accounts is Fifth Third Bank. If you do not have a Fifth Third Bank within a reasonable distance from your troop meeting place, another bank can be used. However, if a troop account is not at Fifth Third, Girl Scouts of Western Ohio cannot provide support for any issues that you may have with your account and automatic deposits/withdrawals from council may take longer.

Benefits

There are many benefits to banking with Fifth Third. Meet with a banker to discuss which options are best for you. Our partnership allows us to manage financial resources more efficiently and does not require volunteers to have a third signer on the account.

Troop Checking Account Must be Opened

- Within 30 days of the first troop meeting.
- As long as your troop is viable with 2 Girl Scout approved volunteers and the minimum number of girls registered.
- Before any troop money is received, earned, or spent.

- Prior to receiving Girl Scout Cookie or Fall Product Program materials.
- Troop leaders must complete Troop Start-up Training on gsLearn and Troop Assistants must complete Financing the Fun on gsLearn in order to received letter to open troop checking account.

Who Should Open the Troop Checking Account?

Girl Scout troop checking accounts are required to have at least two approved signers: one troop leader and another approved volunteer (who are unrelated and not in the same household) on the account.

Troop Checking Account Information

What to Bring to the Bank

Signers should coordinate their schedules and all go to the bank together. We suggest scheduling an appointment with the bank. Included in this packet is a checklist of details on how to prepare for and set up your troop checking account.

All signers must bring

- A copy of their Girl Scouts of Western Ohio bank letter. The email will come from Girl Scouts of Western Ohio <girlscoutsofwesternohio@ email.girlscouts.org> with a subject line New Troop Bank Account Open Procedure. Also, add this email address to your contacts to prevent emails from going to spam/junk.
- One form of identification—such as a Driver's License (or current government-issued ID that includes a photo, signature, document number, and expiration date).
 - Social security number
 - "Tax Exempt Certificate" (appropriate to state)

Troop Checking Account Information

Be sure to open a non-profit account. This will ensure the troop avoids monthly fees (if you set up a Business Account, your troop will acquire monthly fees).

The statement must be sent to a signer's home residence or email. One signer must receive bank statements or have access to online banking while another holds checkbook/debit card.

Special Note: Though we recommend that the account be set up at Fifth Third Bank, it is not required that you order your checks through them. There may be instances where a volunteer may have access to order checks at a preferable cost.

Next Steps After You Open the Troop Checking Account

- Complete GSWO Bank Information Form online at <u>gswo.org/bankform</u>.
- Information needed on the form are the names of the two signers, service unit number, troop number, bank name, bank routing number, and bank account number.
- Should you have any questions or concerns, please contact your service unit chair or community development manager.



Checklist for Opening a Troop Checking Account

Documents/information to have with you when you go to the bank

- Driver's License
- GSWO Bank Letter (this is sent to troop leaders after completing troop start-up training and to troop assistants after completing Financing the Fun on gsLearn)
- State Tax Exempt paperwork for the state you are opening an account in
- Know your social security number

Things to confirm prior to leaving the bank

- · Account is set up as a non-profit checking account with non-profit code attached
- Title of account reads: GSWO Troop XXXX
- The main mailing address for bank statements and important notifications is attached to the account.
- Request online bank statements if troop does not want to be charged for paper statements (if you choose paper statements, you could be charged a paper statement fee).
- Confirm no other monthly maintenance fees will be applied to your account (subject to change)

Note: you will still be charged overdraft fees, large cash deposit fees, etc., if they occur.

When setting up an account at Fifth Third or PNC you can receive (subject to change)

- No minimum opening deposit
- No monthly maintenance fee
- Online banking (if you want paper statements, you will be charged a fee)
- Debit card provided upon opening account
- Started checks provided (you will be charged if you need to order more)



Contact Information

Fifth Third Questions?

Contact GSWO Customer Care at 888.350.5090 or customercare@gswo.org

PNC Questions?

Contact Johnda Keuffer, PNC Vice President/Branch Manager at 513.563.0395 or 513.956.5410

Earning Troop Funds

Helping girls decide what they want to do and coaching them as they earn and manage money to pursue their goals is an integral part of the Girl Scout Leadership Experience (GSLE). Your Girl Scout troop plans and finances its own activities, with your guidance. At the same time, the girls learn many valuable skills that serve them throughout their lives.

Money earned by the girls are for the benefit of all girls in the troop and should be spent in the year the funds are earned, unless the troop has a long-term plan for spending the funds. It is important to note that the funds belong to the troop as a whole. Per IRS guidelines for charitable organizations, troops are prohibited from keeping individual girl accounts. All funds expended should benefit all girls in the troop.

Girl Scout Troop Funding Sources

- 1. **Product Programs:** Cookie Program and Fall Product Program
- 3. Troop Dues
- 4. Collaborating with Sponsors and Other Organizations

2. Troop/Group Money-Earning Activities

Making Decisions about Managing Money with Girls in the Troop

Teaching girls about money management and empowering them to make good financial decisions is part of troop financial management. Since girls are choosing their own Girl Scout journey, they can also make decisions on the resources that support their Girl Scout adventure. **Consider the following as you guide them in the best management of their troop funds:**

- What is the grade level of the troop and how much understanding do they have of money and bank accounts? (Girl Scout Daisies will have adults handle their troop finances; Girl Scout Brownies understand that things cost money and will begin to have an understanding of what is needed to achieve their goals.)
- What are the goals of the troop?
- What are the girls learning from the way the troop funds are managed? What do they need to learn?
- What if girls join the troop or leave the troop, how will the funds be managed?
 - If a girl leaves Girl Scouts, the funds remain property of the troop.
 - If a girl transfers to another troop, a portion of the funds may follow her at the discretion of the troop.

Top Troop Expenses

Membership Fee



Annual fee paid to our national organization to cover cost of fundamental services and accidental insurance



Uniforms A simple sash, insignia, and badges earned throughout the year



Service Projects

Girls do service projects meaningful to them, like baking holiday treats for kids in homeless shelters



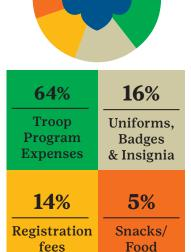
Meeting Supplies Markers, paper, scissors, tape, glue sticks, snacks



Events Thinking Day, Cookie Rallies, Community-and-Council Sponsored Events



Troop Adventure Camp

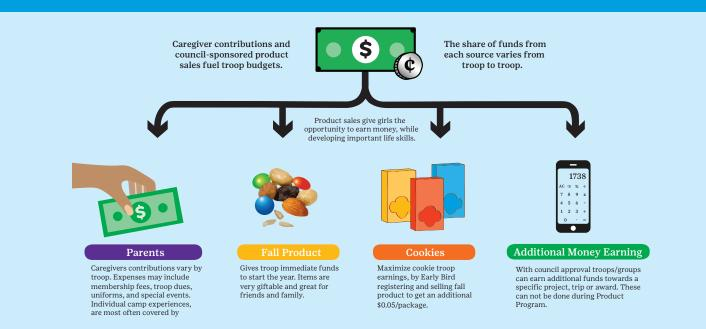




Income vs. Expenses

Troop Financial Management

Where the Money Comes From



Girls' participation in both council-sponsored Product Program activities and group money-earning projects is based upon the following:

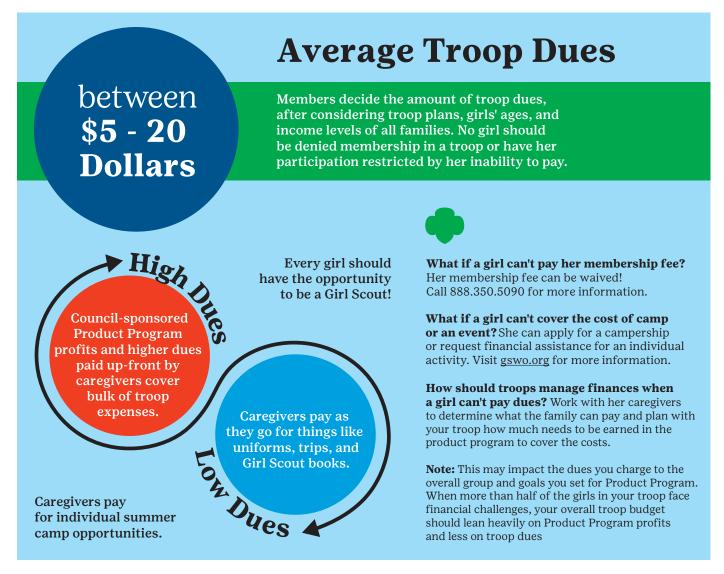
- Voluntary participation
- Parent/caregiver permission to participate
- An understanding of (and ability to explain clearly to others) why the money is needed
- An understanding that money-earning should not exceed what the group needs to support its activities
- Observance of local ordinances related to involvement of children in moneyearning activities, as well as health and safety laws
- Vigilance in protecting the personal safety of each girl (see safety section in Volunteer Essentials for guidance)
- Arrangements for safeguarding the money

For ideas about additional money earning, review the Finances section in Volunteer Essentials or brainstorm ideas with your service team or community development manager.



Troop Dues

Troop dues are an option for troops to cover the costs of snacks, supplies, and other materials used by the girls at regular meetings and girl activities. Troop dues are meant to supplement Cookie and Fall Product Program activities. No girl shall be denied membership in a troop or have her participation restricted based on an inability to pay troop dues. When setting the amount of troop dues, the fees should be decided on by all members, with consideration given to the income levels of all of the girls in the group. Any collected troop dues should be documented and deposited into the troop account within 3 days of collection. For example, to lower troop dues, host a troop birthday party for your first meeting to collect supplies. Girls bring supplies as "birthday presents," and everyone opens them up during the party. Instead of asking the parents for supplies regularly, you can build a stockpile up front.



Completing of GSWO Bank Information Form and Troop Finance Report

All Girl Scout troops are required to submit information regarding the troop's finances annually as part of the appointment and reappointment process. All troops, including new troops, must complete a final Troop Finance Report and submit a copy of their bank statement by June 30 each year. The Troop Finance Report can be accessed, completed, and submitted online at the council website using the VTK Finance Tab. If you need additional assistance contact Customer Care.

Troop Financial Management

New Troops

- New troops are required to submit a GSWO Bank Information Form at <u>gswo.org/bankform</u>, within 30 days of opening a checking account. Note that this is separate from the Troop Finance Report.
- Troop Finance Reports should include all financial information up to the date of your last bank statement.

Returning Troops

• At the beginning of each Girl Scout year, troop leaders must make sure their account is up to date and the GSWO Bank Information Form is completed. Note that this is separate from the Troop Finance Report.

The **Troop Finance Report** should begin on the date your previous report ended and include information up to the date of you last bank statement.

Having a Troop Financial Report on file that includes names of two registered and approved volunteer signers is required for:

- Reappointment of the troop leaders
- Participation in the Girl Scout Product Programs

• Approval of troop trip forms

Access to financial assistance

In addition, all financial transfers to troops/groups or service units, including refunds, financial assistance, and cookie proceeds will be made electronically, using the bank account information on the GSWO Bank Information Form. The Common Pot

(This technique is used mostly with younger troops; however, it will work with all grade levels.) This technique is when all earned money goes into the troop's "common pot," and the funds are drawn equally for all girls. This is often how a new troop begins in their money management before progressing to a more complicated management system.

Money Management Techniques

Tracked Money with a Common Pot

This is used by troops that are planning more complicated, expensive activities like a trip to Savannah, attending Troop Adventure Camp, or if girls have individual goals as well as troop goals. This technique allows for a percentage of the money earned to go into the troop "common pot" for troop activities, and an additional percentage to be tracked for each girl to individually save for a long-term troop activity or a council-sponsored activity. The troop as one body still makes decisions about how the money should be spent. The money, even when tracked for individual girls, is never the property of an individual girl.

Money-Earning Basics

Groups earn money for their troop in two distinct ways:

1. Product Program: Girls can participate in two council-sponsored Product Programs each year: the Fall Product Program and the Girl Scout Cookie Program. All girl members, including Girl Scout Daisies and Juliettes (individually registered members), are eligible to participate in council-sponsored Product Programs with volunteer supervision. <u>Please remember</u>: Volunteers and Girl Scout council staff don't sell cookies and other products—girls do.

A troop's primary money-earning activity should be the Girl Scout Cookie Program (however, it is not a requirement).

- 2. Money Earning/Funding Approval Form: This is required for all activities organized by the group (not by the council) that are planned and carried out by girls (in partnership with adults) and earn money for the group.
 - Any troop/ group money-earning projects cannot take place during council-sponsored Product Programs (Fall Product Programs and Cookie Program).
- Troop money-earning projects need written approval from the council before a group money-earning activity. Submit the Group Money Earning and Project Funding Approval Form (gswo.org/formsanddocs) to your community development manager.

The best way to earn money for your group is to start with Fall Product Program and the Girl Scout Cookie Program. From there, your group may decide to earn additional funds on its own. It's great for girls to have opportunities like the Girl Scout Cookie Program to earn funds that help them fulfill their goals as part of the Girl Scout Leadership Experience. As a volunteer, try to help girls balance the money-earning they do with opportunities to enjoy other activities that have less emphasis on earning and spending money. Take Action projects, for example, may not always require girls to spend a lot of money.

Record Keeping

One critical task for each troop is to keep excellent records and establish a clear accounting system for all money earned and spent. As a troop leader or troop assistant, you're in charge of making sure money is spent wisely, excellent records are kept (keeping copies of all receipts in a binder or folder), and all income and expenses are tracked. You can utilize our Troop Finance Tracking Sheet found at <u>gswo.org/formsanddocs</u>. (Income Examples: Dues, troop proceeds from Product Program. Expense Examples: earned recognitions, troop meeting activities, field trips, events, and troop trips.) For older girls, your job is to oversee their work as they learn to keep impeccable records.

Things to Consider in Troop Finance Record Keeping

- It is required to keep records (receipt, bank statements, and finance reports) for a minimum of two years.
- All troop money earned and received needs to be appropriately secured, should be deposited into the troop account within three days of receipt, and should never be held in a personal checking account.
- Anytime the troop spends or receives money or money/product exchanges hands for any reason, a receipt should be provided and kept on record.
- It is critical that all authorized signers are in communication with each other before spending funds in the account to cover the amount of the transaction before writing a check or making a purchase with a debit card. This will safeguard against overdrawn accounts and bouncing checks.

- Keep debit card in a secured location and use only for troop expenses.
- Take into consideration delays in posting transactions to the account in the banking system.
- All troop expenses should be paid for with a troop check or the troop debit card.
- Blank checks should never be pre-signed and debit cards should never be used by anyone other than the person they are issued to and only for troop expenses.
- Cash withdrawals should only be made if absolutely necessary—e.g. cookie booth change, tips for taxi or hotel services. Anything paid or purchased with cash must be documented with a receipt.

Record Keeping

- Volunteers who have paid out of pocket for troop expenses cannot reimburse themselves. Reimbursement may only come from the other signer on the account when a receipt is provided showing the expense.
- Funds acquired for money-earning projects must be reported and accounted for by the troop, while following all council policies and procedures.

The council has the right to audit troop accounts and request statements/proof of receipts should misuse/ mismanagement of funds be suspected or occur. Please know that Girl Scouts of Western Ohio will make a decision based on the best outcome for the girls, and this process can take up to 4 weeks or longer. This may result in the responsible volunteers being determined ineligible to serve as a volunteer.

Troop Finance Tracking

When tracking troop finances, remember to keep all receipts for money spent. You must provide a receipt and keep a copy for your records for a minimum of two years anytime you receive money. The following categories are expenses (E)/income (I) that are listed on the Troop Finance Report. Mark your receipts with the correct category. Utilize the Troop Finance Sheet found at <u>gswo.org/formsanddocs</u> to keep track of your finances throughout the year.

- National Registration (E, I)
- Events (E, I)
- Trips (E, I)
- Outdoor/Camping (E, I)
- Donations (I)
- Troop Dues (I)
- Product Program Profit (I)

- Troop Digital Dough (I)
- Other Money-Earning (I)
- General Supplies (E)
- Program Supplies (E)
- Service Learning Highest Awards (E)
- Recognitions Badges and Patches (E)

- Uniforms (E)
- Other (E, I)
- Note: Troops should consistently share troop financial information with caregivers. Girls and the council may request to see financial records at any time.

Finance Reporting Reminders

GSWO Bank Information Form must be completed:

- Within 30 days of opening a new checking account.
- Annually when submitting the Troop Finance Report
- When there are changes to the troop account, e.g. new signers

Annual Troop Finance Report is due:

- By June 30 of each year
- Within 30 days of disbanding a troop

The Volunteer Toolkit is the primary resource to submit the Troop Finance Report via the Finance tab.

VTK Finance Tab FAQs

Troops are encouraged to submit their finance report using the Volunteer Toolkit (VTK) Finance Tab to submit their Annual Finance Report. We've put together a list of frequently asked questions to help you get started. If you still have questions, contact our Customer Care team at <u>customercare@gswo.org</u> or 888.350.5090. They are available from 8:30 a.m.-5:30 p.m., Monday through Friday.

How do I access the VTK Finance Tab?

Go to our website, <u>gswo.org</u> and click the MyGS link at the top of the webpage. Log in using your username and password. Select the Volunteer Toolkit option. Then select the Finance tab to the far right. The Finance Tab is active between March 31 and September 30.

Is my login the same as VTK?

Yes, it is the same login that you use to access the VTK and to renew your membership.

Who can complete the Finance Tab information?

As with VTK, only troop leaders with a current background check and current Girl Scout membership who are assigned the troop leader role will be able to complete the Finance Tab fields.

What is the troop treasurer's role in completing the troop finance report?

The troop treasurer is responsible for managing the income and expenses for the troop and for reconciling the check register and all receipts. The troop treasurer will share all final income and expense totals with the troop leader so the troop leader can complete the VTK Finance Tab.

What if I need help accessing the VTK?

If you are a troop leader who is having trouble accessing the VTK or seeing the VTK Finance Tab, contact our Customer Care team at <u>customercare@gswo.org</u> or 888.350.5090. They are available from 8:30 a.m. to 5:30 p.m. Monday through Friday.

Why do I have to complete the VTK Finance Tab?

Girl Scout councils operate as 501c3 non-profit organizations and are audited annually by the IRS. During audits we are required to provide troop financial information upon request. For this reason, every troop must complete an Annual Troop Finance Report, even troops that haven't opened a bank account yet or haven't collected any funds. The VTK Finance Tab is the best way to submit your Troop Finance Report, which is due every year.

How is the Finance Tab used?

This will be the ongoing way troop leaders will submit their annual Troop Finance Report to GSWO. The information submitted within the VTK Finance Tab will allow parents in the troop to view the troop's financial activity, allowing transparency to troop members.

What information will I need to submit?

You will submit information about Troop Income and Expense categories on your Troop Finance Report. You will also submit information regarding your bank account including the bank you use and the signers on the account. If you do not use Fifth Third Bank, you will also need to submit a copy of your bank statement. You will also be asked to complete the GSWO Bank Information Form.

Who gets to see/view my troop's Finance Tab?

The Finance Tab can be seen by any parent in the troop, and they will see the latest update made by the troop leader. Troop leaders will be able to see and complete the Troop Finance Report Fields. Parents cannot see bank account information, notes you have included, or attachments.

When is the troop finance report due to GSWO?

The Troop Finance Report is due by June 30 each year. A Troop Finance report is also due when troop leadership changes or when a troop disbands.

What if my troop's year is not over by June 30?

Please complete and submit the Finance Tab information for your troop finances from July 1 through June 30. Next year, your troop Finance Tab entry will begin July 1 and go through June 30 of the next year.

VTK Finance Tab FAQs



Can I see past reports?

Yes. After your first Finance Report is filed through the VTK Finance Tab, subsequent years will be archived, and you will be able to view them.

What if I am unable to submit my finance report on the VTK Finance Tab?

We would like everyone to submit their finance report through the VTK. If that is not possible, you can contact customer care for a paper form, which can be dropped off at a regional office or sent via email. If you have questions or need assistance, email <u>customercare@gswo.org.</u>

How can I submit my bank statement if my troop account is not with Fifth Third?

When you submit the Troop Finance Report online through the VTK Finance Tab, you will be asked to upload your bank statement. You'll be able to browse your computer/device to upload your bank statement. You will be able to attach up to 10 documents totaling no more than 25mb. You have to hit submit, before you will be allowed to attach items.

What if I submitted my troop's financial information too early/by accident or forgot to attach my bank statement? Email <u>customercare@gswo.org</u> so we can help you.

What If my ending balance is not balanced correctly with my bank statement?

Your troop's ending balance should match your bank statement unless you have outstanding checks or deposits that have not cleared your bank or petty cash on hand. If your bank statement doesn't match, you'll have the opportunity to list/explain why it doesn't.

Can I come into the office to drop off my finance report or get help submitting it online?

We are happy to help! Email <u>customercare@gswo.org</u> and we can assist you over the phone.

What if I don't submit the troop finance report, what happens?

Troop volunteers are entrusted to ensure the sound fiscal management of troop funds. We all agree the highest level of integrity must be maintained and we will work with you to overcome any barriers to completing this process. In the event there are extenuating circumstances preventing the troop's finance report from being submitted, notify us by emailing <u>customercare@gswo.org</u>. Troops that do not make a reasonable attempt to submit the Troop Finance Report in a timely manner cannot participate in product sales and leaders may not be reappointed.

What can I do to prepare to complete the VTK Finance Tab?

Use the Troop Finance Tracking Sheet which will help you track and calculate your troop financials.



The following table lists primary forms that new troops will use to get started and have a successful troop year. Sample forms can be found in the Forms section of this guide and at <u>gswo.org/formsanddocs</u>.

| Form Name | Purpose | Who Completes/ Uses the Form |
|---|--|---|
| Girl Code of Conduct | A signed agreement made by the girl and her family, agreeing to help build a positive and encouraging environment for all those involved with their troop. | Girl and Parent/ Caregiver |
| Troop and Parent/Caregiver Agreement | A document allows the troop to have a formal agreement with parent/caregivers about troop expectations. | Troop leaders |
| Ways Adults Can Support the Troop | Every troop needs both leaders and other volunteers to ensure success. This form can be used to recruit adults (beyond leaders) to support troop activities. | Caregivers/any adult interested in helping the troop |
| Membership Form (Girl and Adult) | While registering online is the preferred method, we do have membership paper registrations for both girls and adults. | Caregiver, troop leader, troop assistant |
| Request for Troop Start-Up Funds | Start-up funds are provided to Girl Scout troops to ensure all troops have the funds needed to initiate delivery of the Girl Scout Leadership Experience. Fund distribution is based on specific financial need and the troop's compliance with registration, application, and troop financial guidelines. To be eligible, all troops must be new during the current year, have financial need, open a troop checking account, and submit the form to the council. | Troop leaders |
| Volunteer Learning Tracker | An official record that troop leaders can use to keep track of their volunteer learning. It is the troop leaders' responsibility to maintain records of volunteer learning for their troop. | Troop leaders and troop assistants |
| Medical History and Release Form (Girl and Adult) | An updated record of health status (for example, allergies, chronic illnesses, and injuries) and authorization. Forms are completed and given to the troop leader for troop records. | Girl's caregiver or adult completes the form and submits it to the troop leaders |
| Photo Release Form (Minor and Adult) | Allows Girl Scouts of Western Ohio or collaborating organizations the ability to use, distribute, publish, exhibit, digitize, broadcast, display, modify, etc. the use of name, picture, voice, or likeliness | A caregiver for each girl in the troop |
| Permission Slip | When participating in activities beyond the troop meeting, caregiver permission is required. This form allows leaders to communicate to caregivers the key information about the activity and receive permission for participation. | Troop leader or assistant provides to caregivers who complete and return it prior to trip or activity |
| Incident/Accident Report | Online form completed in the event of an incident, accident, or emergency. Please follow emergency procedures found in Volunteer Essentials. | Troop leader or assistant completes the form within 24 hours of the incident/accident |
| Tax Exempt/ Tax ID Form | The Tax Exempt/Tax ID Form is a certificate that will exempt the troop from paying state sales tax when purchasing supplies. Must be presented at the time of purchase. | Used by retailer and volunteer making the purchase |
| Money Earning Approval Form | Complete this form to get approval for any additional money earning or project funding activities. It must be submitted to your community development manager with at least one month's notice to receive approval. | Troop leader or troop assistant who are in charge of the event or project |

Girl Code of Conduct



_____(Girl Scouts name), understand that my

attitude and behavior are important to my success and the success of others in my troop. I will follow the Girl Scout Promise and Law and agree to the following:

- 1. I will follow the established Troop Agreement and will abide by all those rules.
- 2. I will be sensitive to the needs of my fellow Girl Scouts by performing my assigned duties including troop kapers and participate in all troop activities.
- 3. I will respect the spaces and the people in my troop.
- 4. I will be responsible for my personal belongings.
- 5. I will treat supplies/equipment and people with care.
- 6. I will use any safety equipment provided for my own protection.
- 7. I understand I will be sent home for all physical aggression (including hitting, kicking, biting, hair pulling) and threats or intimidation of physical injury.
- 8. I understand that the use of bad language is not allowed.
- 9. _____
- 10._____

I understand that if I do not abide by the guidelines listed above the troop volunteers may ask me not to return to the troop.

This form must be signed by both Girl Scout and the caregiver and returned to the troop volunteers.

Girl's Signature

Caregiver's Signature

Ι.____

In Partnership With:888.350.5090 | gswo.orgcustomercare@gswo.orgWay

New Troop Startup Guide | Page 52

Date

Date

Troop and Parent/Caregiver Agreement



Our children learn by example. Our volunteers endeavor to follow and teach the Girl Scout Promise and Law. It is expected that families/caregiver will support those values in all Girl Scout activities.

As a parent/caregiver of Girl Scout _

_, I agree to:

Demonstrate a genuine interest in my girl's participation in Girl Scouts. I will reflect and recognize that Girl Scouting is girl-led, so I will uphold the Girl Scout Promise and Law by being a positive role model and demonstrating support and will respect the opinions and goals of my girl and other girls.

Girl's Name

- □ Support the volunteers who are working with my girl in order to encourage an enjoyable Girl Scout experience for all. I will make every effort to attend any required parent/caregiver meetings and adhere to deadlines.
- Ensure that my girl's behavior supports the Girls' Code of Conduct.
- Submit requested permission slips, dues and/or materials on time, ensure that my girl is prepared for Girl Scout activities, and drop them off and pick them up on time.
- Communicate any concerns that I have directly to the volunteer responsible for the activity, in private (not in the presence of the girls or other parents) and will follow a conflict management process if we are unable to resolve a particular conflict situation.
- Not initiate or participate in gossip or negative statements about Girl Scouting and will refrain from behavior that may undermine the leadership of a Girl Scout activity or the troop/group. Should I have a complaint or problem, I will share a suggested solution.
- Play an active role in my girl's Girl Scout experience. I will follow safety guidelines for all activities and guarantee a high-quality environment for my girl. I will refrain from the use of drugs, tobacco, and alcohol at all Girl Scout events.
- Support my girl's participation in the councils Product Program and adhere to all Product Program policies.
- Support the Girl Scout efforts to provide an environment of acceptance for all girls and their families by asking my girl to treat others with respect regardless of their differences.
- Acknowledge that there are a variety of ways for girls and adults to participate in Girls Scouting. If I or council staff feel that a different participation option would be best for my girl, staff will assist in engaging her in those activities.

I understand that my behavior directly impacts my girl's ability to participate in a troop/group or other Girl Scout activities. I will honor this agreement so that my girl can have a high-quality Girl Scout experience.

I acknowledge that COVID-19 is an extremely contagious virus that spreads easily in the community. I agree to adhere to Girl Scouts of Western Ohio and state and local guidelines and mandates. I will take all reasonable precautions to limit potential exposure for girls, volunteers, and families, based on Girl Scouts of Western Ohio and state guidelines. I will hold Girl Scouts of Western Ohio harmless and waive all right to legal action, if my daughter contracts COVID through exposure at a Girl Scout event.

Parent/Caregiver Signature 05-10380-03/2023

Date

888.350.5090 | gswo.org customercare@gswo.org



Ways Adults Can Support the Troop

Join the Troop Committee

girl scouts of western ohio

Camping

• First-Aider

Each troop needs the help of adult volunteers to provide a quality Girl Scout experience. Get involved in the troop committee and share in the adventure with your Girl Scout! Please complete both sides of this form and return it to the troop leader(s).

| Adult's Name | |
|--|---|
| Adult's Name: | |
| Girl's Name: | Grade: |
| Address: | |
| Home Phone: | Work Phone: |
| Email: | Cell Phone: |
| Which troop committee role(s) ar | e you interested in? |
| | ns of communication, marking them in order of EmailTextFacebook Message |
| Troop committee members n | al Committee Structure nay include parents/caregivers, adult family members, embers. Consider volunteering for one of the positions below. |
| | Troop Cookie Manager |
| Troop Leaders (2) Plan meetings | Help the troop have a successful Cookie Program |
| • Help girls have fun | Manage troop cookie funds |
| with a purpose | Gather permission forms |
| Keep people safe Manage troop finances | • Help girls set and achieve goals |
| • Use the Girl Scout | |
| Leadership Experience (GSLE) | What is a Troop Fall Product Manager |
| | Committee? • Help the troop have a successful Fall Product |

Troop Assistants

- · Support troop leaders
- Plan and implement badges and program activities
- Manage troop finances
- Chaperone outings and field trips



Ways Adults Can Support the Troop

More Ways to Support the Troop

Other Ways the Family Can Get Involved

| Ο | At one or more meetin | ngs | 🔘 Senc | d communications/ | reminders | | |
|------------|---------------------------------------|--------------------|---|---------------------------|-------------|--|--|
| \bigcirc | 🔿 Lead a hike | | | O Provide a meeting place | | | |
| \bigcirc | O Provide space for storage/equipment | | O Provide occasional snacks at meetings | | | | |
| \bigcirc | Donate supplies | | \bigcirc Be a camping adult (or willing to train) | | | | |
| \bigcirc | O Drive on trips and outings O Other: | | | | | | |
| \bigcirc | Provide a place for out | tdoor activities | | | | | |
| A | Skill You Can Sł | nare With the Girl | ls | | | | |
| \bigcirc | Songs | ⊖ Crafts | O Ca | mping Skills | 🔿 Nature | | |
| \bigcirc | Sports | 🔿 Math | 🔿 Ph | otography | Science | | |
| \bigcirc | Drama | ○ Sewing | 🔿 Nu | itrition | ○ Gardening | | |
| \bigcirc | Games | ⊖ Fitness | O Mu | ısic | O Animals | | |
| \bigcirc | Cooking | O Dance | O Co | mputer | 🔘 First Aid | | |

O Your Hobby

O Your Career

If you are interested in becoming a volunteer, take a picture of the section below with your next steps before submitting your form.

Girl Scouts of Western Ohio is committed to proving a safe and quality program for girls in the community. Girl Scouts of Western Ohio has resources and a system of support to help adult volunteers select and register in the most appropriate role.

 \bigcirc Your Culture

Steps to Becoming a Registered Volunteer

- View volunteer opportunities, apply, and register at <u>gswo.org/volunteer</u>.
 - Registration is based on the Girl Scout Membership year your troop will participate in, which runs October 1 -September 30.
 - During registration, select the role that is appropriate for you, for example: troop leader.

• Commit to the Girl Scout Promise and Law.

O Other: _____

- Agree to follow volunteer policies and procedures.
- Complete criminal background check.
- Complete the Welcome Video and any necessary training for your role.

888.350.5090 | gswo.org customercare@gswo.org



Girl Membership

| airl a courte | 2023-202 | • 4 | | Norre |
|--|---|--------------------|---|--------------------|
| girl scouts2023-2024of western ohioGirl Membership Registration Form | | | | New |
| C | | | | Renew |
| Service Unit: Troop#: | | - | | |
| Girl First and Last Name: | | | | |
| Address: | | | - | |
| Girls Birth Date (required): | | | | |
| Girl Email (only if 13 & older): | | | | |
| Girl cell phone (only if 13 & older): For participation and grant statistic | | | Okay to text? ` | Y/N (circle one) |
| Racial Background: □ American Inc | | D Asian | 🛛 Black or Africa | n American |
| | | □ Asian □ White | • Black of Africa | In American |
| Ethnic Background: □ Hispanic or L | | | □ I choose not to | share |
| | | | | |
| Primary Parent/Caregiver First and | Last Name: | 0 | | |
| Parent/Caregiver Birth Date (required) | | | | |
| □ I choose not to share at this time Address: | _ | | | |
| Relationship to Girl: | - | | | |
| Parent/Caregiver Email: | | | | |
| | | | | |
| Payment information: The Girl S Girl Scout membership is non-refu | cout membership year runs Indable and non-transferrab | from Octor ole. | ber 1 to September 30 | each year. |
| □ \$25 membership available from | | | | |
| □ \$35 membership available from | 04/1/24-9/30/24 (Valid unti | 09/30/25) |) | |
| □ Cash | | | al Assistance: Finan | |
| Check enclosed (payable to Girl | | | ailable for girls who w ut are unable to do so | |
| | | limited far | nily income. We ask t | hat you pay |
| | | - | ion of the fee if you ar | |
| Scan the QR code or go to <u>gswo.c</u> to register online with a credit ca | org/join ard | • | an pay: \$ | |
| | | | ce requested: \$ | |
| The Girl Scout Promise | The Girl Scout Law | | edia Permission | and an babalf of |
| <i>On my honor, I will try:</i> To serve God and my country, | <i>I will do my best to be</i> honest and fair, | the | ive consent on my behalf a e person I am registering t | o be interviewed, |
| To help people at all times, And to live by the Girl Scout Law. | friendly and helpful, | | otographed, videotaped, o aged when participating in | |
| , , , , , , , , , , , , , , , , , , , | considerate and caring, courageous and strong, and | ne | tivities for use in promotic ws releases, or other publi | |
| When making the Girl Scout Promise, individual members may substitute | responsible for what I say and d And to | o, my | y local Girl Scout councils | and/or Girl |
| wording appropriate to their own spiritual beliefs for the word "God." | respect myself and others, respect authority, | pr | outs of the USA. The image operty of my local Girl Sco | out council and/or |
| | use resources wisely, | \$11 | rl Scouts of the USA. I and ccessors and assigns herel | |
| | make the world a better place, a be a sister to every Girl Scout. | na ho | ld harmless my local Girl S rl Scouts of the USA from a | Scout council and |
| Acknowledgements | | | om the use of these materi | |
| - | | | | |

□ I/We acknowledge that the registrant will accept and abide by the Girl Scout Promise and Law and the registrant has permission to join Girl Scouts.

By checking this box, I agree to receive recurring automated and personalized marketing text messages and calls about Girl Scouting, promotions, and other ways to get involved, from my local Girl Scout council and Girl Scouts of the USA, at the phone number(s) provided. Consent is not a condition of membership.



Adult Membership

| | 2023-2 Volunteer Membershij ervice Unit#Troo | p Registrat | | New Renew |
|--|--|---|--|--|
| <i>ROLE:</i> □ Troop Leader □ Troop A □ Other: | Assistant 🛛 Troop Assistant—Fall F | _ | _ | ie Manager |
| Adult First and Last Name: | | | | |
| Address: | City: _ | | Zip: | |
| Birth Date (required): | | | | |
| Email (required): | | | OK to email? Y/I | N (Circle one) |
| Gender: 🗆 Male 🗅 Female 🗆 I d | choose not to share at this time | . Number of ye | ars in Girl Scouting: | |
| Participation and grant informa | ation: | | | |
| 3 | erican Indian or Alaskan Native vaiian or Pacific Islander | 🗖 Asian 🗖 White | Black or African A Other | American |
| | panic or Latina 🛛 Not Hi | | I choose not to sha | ire |
| \$35-membership available fr \$200-Young Alum Lifetime (f Cash Check enclosed (payable to | örmer girl members ages 18-29) 🗖 🕯 | 400 -Lifetime I Financial A may be availab member but an limited family portion of the | Membership (any adult ca Assistance: Financial a ole for adults who want re unable to do so becau income. We ask that yo fee if you are able. (Assi fetime membership) | ssistance to be a use of u pay some |
| O Scan the QR code or go to to register online with a c | g <u>swo.org/join</u> credit card | _ | ay: \$ | |
| The Girl Scout Promise On my honor, I will try: To serve God and my country, To help people at all times, And to live by the Girl Scout Law. When making the Girl Scout Prom individual members may substitu wording appropriate to their own spiritual belief for the word "God. | The Girl Scout Law <i>I will do my best to be</i> honest and fair, friendly and helpful, considerate and caring, courageous and strong, and nise, responsible for what I say a ate And to respect myself and others, | Med I I g of th inter elect ind do, mate form or Gi the s cce, and out. Scour Scour Scour Scour | equested: \$ | nd on behalf be eotaped, or icipating in romotional er published ouncils and/ nages will be 1 Scout e USA. I and s hereby cal Girl the USA |
| Promise and Law and the registrant | | mate | erials. vish to opt out at this time | 2. |
| \Box By checking this box, I agree to re- | eceive recurring automated and pers | onalized marketir | ig text messages and calls a | about Girl |

□ By checking this box, I agree to receive recurring automated and personalized marketing text messages and calls about Girl Scouting, promotions, and other ways to get involved, from my local Girl Scout council and Girl Scouts of the USA, at the phone number(s) provided. Consent is not a condition of membership.





Request for Troop Start-Up Funds

Purpose

Start-up funds are provided to troops to ensure that all they have the funds needed to initiate delivery of the Girl Scout Leadership Experience. Fund distribution is based on specific financial need and the troop's compliance with registration, application, and troop financial guidelines. Please request only what your troop needs.

Eligibility

Any Daisy, Brownie, Junior, Cadette, Senior or Ambassador troop that is new in the current year, **that have a financial need** and complete all sections of this form, are eligible for troop start-up funds. Approved troops will be awarded funds up to \$5/registered Girl Scout. Please ensure that Daisy, Brownie, Junior, Cadette, Senior and Ambassador troops are registered as we will only award financial assistance to each troop once.

Instructions

- 1. Open your troop bank account at an approved Girl Scout bank (Fifth Third Bank)
- 2. File your initial troop GSWO Bank Information form on our website within seven days of opening your account. This online form can be found on our website under *gswo.org/bankform*.
- 3. Complete this form and return it to your regional community development manager. Please ensure this form is completed as soon as possible. *Note:* Girl Scouts has a relationship with Fifth Third Bank. With this agreement, you will need to make a deposit within 60 days, or the account will be automatically closed.
- 4. A direct deposit will be made to your Fifth Third Bank troop account within two weeks of approval. This deposit should be reflected on the end of year Troop/Group Financial Report. If you are in an area where there is not a Fifth Third Bank, we are still able to provide ACH deposits through other banking facilities.

| Troop #: Serv | Service Unit Name/Number: | | | |
|------------------------------------|--------------------------------------|---------|-------------------|--|
| Leader's Name: | PI | hone #: | | |
| | City: | State: | Zip: | |
| Number of girls registered in troc | op: Grade Level: 🗖 Daisy 🗖 Cadett | | Junior Ambassador | |
| Please explain the troop's financi | ial need: | | | |

Please check all items, which are true (All items must be completed before the check will be issued):

- Girl troop membership registrations have been purchased. **Membership could be purchased via membership financial assistance.*
- At least two adults have been appointed as the troop leaders, including the completion of the background check, Troop Start-Up training, and purchased membership.
- **The troop leaders have reviewed the** *Finance* section of the *Volunteer Essentials.*
- □ The troop leaders have established a troop checking account and submitted GSWO Bank Information form.
- □ The troop leader understands the role of troop money-earning in the delivery of the Girl Scout Leadership Experience.
- **D** This is a new Girl Scout troop that has not previously requested troop start-up funds.

Authorization:

| Amount Approved: | Signature of Troop Leader | Date |
|------------------|----------------------------------|-----------------------|
| | Authorized by (GSWO Team Leader) | Date 1400376-011/2023 |



Volunteer Learning Tracker

Learning Record for:_____

| Course | In-Person/Online (Online, Home Study, Classroom) | Date |
|---|--|---------------------|
| Troop Start-Up gsLearn Trainings (required) | | |
| Grade-Level Guidance: O Daisy O Brownie O Cadette O Junior O Senior/Ambassador | | |
| Youth Protection Training (required) | | |
| Financing the Fun | | |
| Product Program Troop Fall Manager Training Troop Cookie Manager Training Cookie Webinars Cookie Basics for Troop Leaders | | |
| Safety Beyond the Troop Meeting | | |
| Lodge Camp Training | | |
| Troop Camp Training | | |
| Volunteer Toolkit | | |
| Service Team Position Training Position: | | |
| CPR/First Aid Verify and upload certificate to gsLearn | Certifying Agency: | Expiration Date: |
| Youth Mental Health First Aid | | |
| Other | | |

Girl Medical History and Release Form



| Girl's Name: | Date of birth: | Age: | | | |
|--|---|-----------------------------|--|--|--|
| Address: | | | | | |
| Caregiver's Name: | Phone: | | | | |
| Caregiver's Email: | | | | | |
| Transportation Informatio | n | | | | |
| I understand that my daughter | will only be released to the people listed below | w with proper ID: | | | |
| Name | Relationship to girl | Phone # | | | |
| Name | Relationship to girl | Phone # | | | |
| Medical Information | | | | | |
| This section must be completed | d by all girls and adults attending event. | | | | |
| Name | DOB | | | | |
| Date of last injection—if this info | rmation is no longer available, write C for child | hood if immunized as child. | | | |
| DPT: Measles/Mumps: | TB:Polio:Tetanus: | Hepatitis: | | | |
| Are medications currently being | g taken: 🖸 No 🛛 🔊 🔊 OYes, please specify: (k | pelow) | | | |
| (Medication must be in original o at camp or troop leader.) | container with written instructions and given | to the health supervisor | | | |
| Are there any special needs or a | ccommodations required? If yes, please expla | ain: <u>(below)</u> | | | |
| Are there any known behavior a | and/or emotional problems? If yes, please exp | blain: (below) | | | |
| Allergies and/or dietary modific | ations: | | | | |

Girl Medical History and Release Form

| | Permission and Consent to Trea | tmont | |
|--|--------------------------------|------------|---------|
| Name | Relationship to girl | | Phone # |
| Emergency contact in case we can't re | each caregiver: | | |
| Emergency Contact Information | | | |
| Policyholder or insurance ID number: | | | |
| Name of insured: | Relationship to pa | rticipant: | |
| If so, indicate carrier or plan name: | | Group #: | |
| Is the participant covered by family n | - | ŌYes | 🔘 No |
| Insurance Information: | | | |
| Physician's Name: | Pho | ne #: | |
| OYes ONo If no, plea | se specify: | | |
| | | | |

(Name of participant) _________ is in good physical health and has had a physical examination in the past 12 months. Participant has my permission to attend Girl Scout Day camp or event and to participate in all activities except those noted. I have read the flier and understand and agree to cooperate with all regulations. I further understand that the deposit is refundable only for the reasons noted on the flier.

Emergency Medical Authorization: This health history is correct to the best of my knowledge, and the person herein described has permission to engage in all prescribed Girl Scout activities except as specifically noted.

Authorization for Treatment: In the event reasonable attempts to contact me at the provided phone numbers have been unsuccessful, I hereby give my consent to the administration of emergency medical treatment by any licensed physician or dentist and to transfer the child to any reasonably accessible hospital facility. This authorization does not cover major surgery unless the medical opinions of two other licensed physicians or dentists, concurring in the necessity for such surgery, are obtained prior to the performance of such surgery.

My daughter may be registered as a Girl Scout member through September 30, 20_____.

Caregiver Signature:_____

_____Date: _____

888.350.5090 | gswo.org customercare@gswo.org



Adult Medical and Release Form



| Name: | | Pho | one: | |
|---|--------------|-------------------------|--------------|-----------|
| Address: | | | | |
| Physician's Name: | | | one: | |
| Dentist's Name: | | Pho | one: | |
| Insurance Company: | | Men | nber ID #: | |
| Group ID #: | | Insured Na | ame: | |
| Emergency Contacts | | | | |
| Name: | | _Relationship to Partic | cipant: | |
| Address: | | _ City: | State: | Zip: |
| Home Phone: Wo | ork Phone: _ | Cel | ll Phone: | |
| Name: | | | | |
| Address: | | _ City: | State: | Zip: |
| Home Phone: Wo | | | | |
| Please list any conditions that a first | -aid or hea | lth provider would no | ed to know s | such as? |
| Medications: Chronic Illnesses, injuries or limitations | | | | |
| My immunizations are up to data. | Vec DNe | | | |
| My immunizations are up to date: | | nary Series completed | Date of Las | t Booster |
| Diphtheria/Whooping Cough/Tetanus (D.T. P.) Tetanus (TD) Measles/Mumps/Rubella (MMR) Oral Polio Tuberculin Test (Most recent) | | | | |
| In the event that reasonable attempts t successful, I hereby give my consent t medical personnel. This health history is | for the adn | ninistration of any tre | | |

Signature of Participant

Date

888.350.5090 | gswo.org customercare@gswo.org



Photo Release Form for Minors



| Date(s): | _ | _ | |
|------------------------|---|---|--|
| Photographer/Producer: | | | |
| Assignment: | | | |
| Location: | | | |
| Activity: | | | |
| <i>u</i> — | | | |

For good and valuable consideration, the receipt and sufficiency of which are hereby acknowledged, I hereby consent and agree to the following:

- 1. I hereby grant to Girl Scouts of Western Ohio, and others working for Girl Scouts of Western Ohio or on its behalf, and each of its respective licensees, successors and assigns (each a "releasee"), the irrevocable, royalty-free, perpetual, unlimited right and permission to use, distribute, publish, exhibit, digitize, broadcast, display, modify, create derivative works of, reproduce or otherwise exploit my name, picture, likeness and voice (including any video footage of the same) (collectively, "media"), or to refrain from so doing, anywhere in the world, by any persons or entities deemed appropriate by Girl Scouts of Western Ohio, for any purpose (except defamatory) including, without limitation, any use for educational, advertising, non-commercial or commercial purposes in any manner or media whatsoever (whether known or hereafter devised) including, without limitation, on the internet, in print campaigns, in-store and via television. I agree that I have no interest or ownership in any of the media.
- 2. I shall have no right of approval, no claim to compensation and no claim (including, without limitation, claims based upon invasion of privacy, defamation or right of publicity) arising out of any use, alteration, blurring, illusionary effect or use in any composite form of my name, picture, likeness and voice. I agree that nothing in this release will create any obligation on Girl Scouts of Western Ohio to make any use of the media or the rights granted in this release. I hereby release and hold harmless releasees from any claim for injury, compensation or negligence resulting or arising from any activities authorized by this release and any use of the media by Girl Scouts of Western Ohio.

| Name of Minor (please print): | | Age: | | Birthdate: |
|--|---------------------|----------------------|--------------|-----------------|
| Address: | City: | Stat | : | Zip: |
| Daytime Phone Number: () | Addition | al Phone (option | al): (|) |
| Release for minors (those under the age of hereby consent to the foregoing condition | | | | |
| Name of Caregiver (please print): | | | | |
| Signature of Caregiver (Required): | | Date: | Relatio | nship: |
| Caregiver Email Address*: | | | | |
| (*will not be use | d for any other pur | poses or distribute | d to third p | arties) |
| Region: | Troop#: | Serv | rice Unit: | |
| Please return the completed a | nd signed release | to your regional | Girl Scou | t Center. |
| | | | | 05-9000-02/2021 |
| | | In Partnership With: | | |
| 888.350.509 | 90 gswo.org | United 厥 | | |
| customerca | re@gswo.org | Way 🖋 | | |

Photo Release Form for Adults



| Date(s): |
|------------------------|
| Photographer/Producer: |
| Assignment: |
| Location: |
| Activity: |
| |

For good and valuable consideration, the receipt and sufficiency of which are hereby acknowledged, I hereby consent and agree to the following:

- 1. I acknowledge that I am eighteen (18) years of age or older. I hereby grant to Girl Scouts of Western Ohio, and others working for Girl Scouts of Western Ohio or on its behalf, and each of its respective licensees, successors and assigns (each a "releasee"), the irrevocable, royalty-free, perpetual, unlimited right and permission to use, distribute, publish, exhibit, digitize, broadcast, display, modify, create derivative works of, reproduce or otherwise exploit my name, picture, likeness and voice (including any video footage of the same) (collectively, "media"), or to refrain from so doing, anywhere in the world, by any persons or entities deemed appropriate by Girl Scouts of Western Ohio, for any purpose (except defamatory) including, without limitation, any use for educational, advertising, non-commercial or commercial purposes in any manner or media whatsoever (whether known or hereafter devised) including, without limitation, on the internet, in print campaigns, in-store and via television. I agree that I have no interest or ownership in any of the media.
- 2. I shall have no right of approval, no claim to compensation and no claim (including, without limitation, claims based upon invasion of privacy, defamation or right of publicity) arising out of any use, alteration, blurring, illusionary effect or use in any composite form of my name, picture, likeness and voice. I agree that nothing in this release will create any obligation on Girl Scouts of Western Ohio to make any use of the media or the rights granted in this release. I hereby release and hold harmless releasees from any claim for injury, compensation or negligence resulting or arising from any activities authorized by this release and any use of the media by Girl Scouts of Western Ohio.

| Signature: | | | |
|---------------------------------|------------------------|---------------------------|-----------------|
| Name (please print): | | | |
| Address: | City: | State: | Zip: |
| Daytime Phone Number: () | Additional Pł | none (optional): (|) |
| Email Address*: | | @ | |
| (*will not be used f | for any other purposes | s or distributed to third | d parties) |
| Region: | Troop#: | Serv | vice Unit: |
| Please return the completed and | signed release to y | our regional Girl Sc | out Center. |
| | | | 05-9001-02/2021 |
| | | In Partnershin With | |

888.350.5090 | gswo.org customercare@gswo.org



Permission Slip



Must be completed **anytime** your troop goes **anywhere** away from their usual meeting place.

| Return the bottom portion of thi | is form to Leader by <i>(date)</i> : | | |
|------------------------------------|--|-----------------------|--|
| | _is planning a: | | |
| Date(s): | | Time: | |
| Location: | | | |
| Mode of Transportation: | | | |
| Place of Departure: | | Time: | |
| Place of Return: | | Time: | |
| Adults Accompanying the Leader | r: | | |
| Name: | | Phone: | |
| Name: | | Phone: | |
| Each Girl Will Need: | | | |
| Expenses \$: | Equipment: | | |
| Contact In Case Of Emergency: | | | |
| Name: | | Phone: | |
| | | | |
| adhere to Girl Scouts of Wester | s an extremely contagious virus t rn Ohio and state and local guidel exposure for girls, volunteers, and | ines/mandates. I will | the community. I agree to take all reasonable |
| My daughter, (name): | | | |
| Has my permission to attend: | | | |
| | and does not have any serious i ader's possession or is being retu | | |
| During the activity, I may be read | ched at: | | |
| Address: | | | |
| City: | | State: | Zip: |
| Cell Phone: | Home Phone: | w | ork Phone: |
| If I cannot be reached in the ever | nt of an emergency, the following | person is authorized | to act on my behalf. |
| | | - | |
| | | | |
| | | | Zip: |
| - | Home Phone: | | - |
| that, for my daughter's protecti | not be released to any person othe ion, all persons will be asked for on to the satisfaction of the lead | identification. Perso | ons named above should be |
| Print Caregiver's Name | Signatur | e of Caregiver | Date |
| | - | | In Partnership With: |

1001331-008/2021

United Way

888.350.5090 | gswo.org customercare@gswo.org

Incident/Accident Report



SUBMIT TO THE DIRECTOR OF REGIONAL SERVICES WITHIN 24 HOURS AFTER ACCIDENT— THIS IS NOT A CLAIM

| Name of injured person: | | | _ Age: | Sex: | \Box F | \Box M |
|---|---|---|---|---|---------------------------------|--------------------------|
| Address: | | _City: | St | ate: | Zip: | |
| Home Phone: | W | ork Phone: | | | | |
| □ Girl Scouts Troop/Group#: | | 🗆 Girl Se | cout Volunte | er | 🗆 Non | -Girl Scout |
| \Box Paid Staff Member: Position: | | | | | | |
| Name of caregiver if minor: | | | | | | |
| Address: | City: | | | | | |
| Part I: Incident/Accident Information | | | | | | |
| Date of incident/accident: | Time of inc | ident/accident | t: hour | | 🗆 a.m | ı. □p.m. |
| Incident/Accident location: | City | /: | State: | Zij | p: | |
| additional pages, if required.) | | | | | | |
| Injury/Illness Location and Site: | | | | | | |
| Injury/Illness Location and Site: | | | | | | |
| □ Right □ Left □ Body Part (please Did the incident/accident occur during a Gi sponsored activity? □ Yes □ No | e specify): irl Scout | Was the inj the time of | ured party pa injury? | articipatin □ Yes | ng in an a | activity at |
| □ Right □ Left □ Body Part (please Did the incident/accident occur during a Gi | e specify): irl Scout vas | Was the inj the time of If so, what Was any eq □ Yes □ | ured party pa injury? activity? uipment invo | articipatin □ Yes Dived in ir | ng in an a D No | activity at |
| □ Right □ Left □ Body Part (please Did the incident/accident occur during a Gi sponsored activity? □ Yes □ No Did the incident/accident occur while party v | e specify): irl Scout vas | Was the inj the time of If so, what Was any eq □ Yes □ | ured party pa injury? activity? luipment invo No | articipatin □ Yes Dived in ir | ng in an a D No | activity at |
| □ Right □ Left □ Body Part (please Did the incident/accident occur during a Gi sponsored activity? □ Yes □ No Did the incident/accident occur while party v traveling to or from a Girl Scout activity? □ Y | e specify): irl Scout vas ∕es □ No | Was the inj the time of If so, what Was any eq □ Yes □ If so, what | ured party pa injury? activity? juipment invo No kind? | articipatin □Yes blved in ir | ng in an a □ No ncident/a | activity at accident? |
| □ Right □ Left □ Body Part (please Did the incident/accident occur during a Gi sponsored activity? □ Yes □ No Did the incident/accident occur while party w traveling to or from a Girl Scout activity? □ Y Part II: Witnesses | e specify): irl Scout vas Zes □ No Address: | Was the inj the time of If so, what Was any eq □ Yes □ If so, what | ured party pa injury? activity? juipment invo No kind? | articipatii □ Yes blved in ir Phone: | ng in an a | activity at accident? |

Incident/Accident Report

| re: | | By whom: | | | | | | |
|-----------------------|------------------------------|--|----|--|--|--|--|--|
| | | Treatment given/diagnosis: | | | | | | |
| | | | | | | | | |
| ospitalized, name of | hospital: | | | | | | | |
| e: | | diagnosis: | | | | | | |
| t IV. If Vahicle(s) I | nvolved, Complete the Follo | | | | | | | |
| | d for Girl Scout Activity: | owing | | | | | | |
| | - | ress: Phone: | | | | | | |
| | | State of: | | | | | | |
| | | License Plate #: | | | | | | |
| Ū | | | | | | | | |
| river of Second Veh | <u> </u> | | | | | | | |
| | | Address: Phone: | | | | | | |
| | | State of: | | | | | | |
| | | License Plate #: | | | | | | |
| | | | | | | | | |
| | | Was Citation Issued? | | | | | | |
| | | | | | | | | |
| rt V: Person Comple | ting This Report | | | | | | | |
| Name: | | Phone: | | | | | | |
| Signature: | | Date: | | | | | | |
| PLEASE MA | AKE A COPY FOR YOUR R | RECORDS AND SUBMIT COMPLETED FORM TO |) | | | | | |
| THE DIRECTO | OR OF REGIONAL SERVIC | CES WITHIN 24 HOURS OF INCIDENT/ACCIDE | NT | | | | | |
| Girl Scout Staf | f Member Reviewing Thi | is Report: | | | | | | |
| Name: | | Position: | | | | | | |
| Region: 🗆 Toleo | lo 🗆 Lima 🗆 Day | ayton 🗆 Cincinnati | | | | | | |
| Follow-Up Conta | ct Report: | | | | | | | |
| 1 | | | | | | | | |
| 0: | | Date: | | | | | | |



Department of Taxation

tax.ohio.gov

Sales and Use Tax Blanket Exemption Certificate

The purchaser hereby claims exception or exemption on all purchases of tangible personal property and selected services made under this certificate from:

(Vendor's name)

and certifies that the claim is based upon the purchaser's proposed use of the items or services, the activity of the purchase, or both, as shown hereon:

Purchaser is a tax-exempt organization under Section 501 (c)(3) of the Internal Revenue Code exempt from Ohio sales tax under Ohio Revised Code 5739.02 (B)(12).

Purchaser must state a valid reason for claiming exception or exemption.

| Girl Scouts of Western Ohio | |
|---------------------------------|-------|
| Purchaser's name | |
| Non-Profit Organization | |
| Purchaser's type of business | |
| 4930 Cornell Road | |
| Street address | |
| Cincinnati, OH 45242 | |
| City, state, ZIP code | |
| Signature | Title |
| Date signed | |
| Vendor's license number. if anv | |

Vendors of motor vehicles, titled watercraft and titled outboard motors may use this certificate to purchase these items under the "resale" exception. Otherwise, purchaser must comply with either rule 5703-9-10 or 5703-9-25 of the Administrative Code. This certificate cannot be used by construction contractors to purchase material for incorporation into real property under an exempt construction contract. Construction contractors must comply with rule 5703-9-14 of the Administrative Code.

STEC B Rev. 3/15

Indiana Tax Exempt Certificate

Indiana Department of Revenue Indiana Government Center North Indianapolis, Indiana 46204 Indiana Nonprofit Sales Tax Exemption Certificate (This certificate may not be used to collect sales tax) Form NP-1 State Form 51065 TID: 0001407880 (4 - 03)LOC: 000 Corresp ID: 1000072455417 Issued: 05/21/2010 GIRL SCOUTS OF WESTERN OHIO 4930 CORNELL RD CINCINNATI, OH 45242-1804 Organization is only exempt from payment of sales tax on purchases for which the organization is granted exemption.

(Detach Here)

MAY 2 6 2010

Qualifying for sales tax exemption requires the completion and filing of an application form prescribed by the Indiana Department of Revenue. The taxpayer Identification Number (TID) above must be provided to the retailer if purchases are to be exempt from sales tax. In addition, to qualify for sales tax exemption, such purchases must be used for purposes described in Information Bulletin #10. The TID must be used on Sales Tax Exemption Certificates (ST-105) when making qualified purchases.

The fact that an organization is granted exemption from income tax by the federal government, or that it at one time was granted such exemption by the State of Indiana, does not neccessarily mean that a purchase made by a nonprofit organization is exempt from sales t

Requirements for Sales Tax Exempt Purchases by Nonprofit Organizations:

- A. Purchases by a Nonprofit Organization for its Own Use:
 - 1. In order to qualify for sales tax exemption on purchases, a nonprofit organization, must satisfy the following conditions:
 - (a) The organization must be named or described in IC. 6-2.5-5-21(b). Organizations named or described in this Code section are organized and operated exclusively for one or more of the following purposes:

Civic Charitable Literary Religious Educational Scientific

Fraternal

(b) Included in the above general organizational categories are the following specifically named types of nonprofit organizations:

> Business Leagues Fraternities Monasteries Shared Hospital Services

Churches Labor Unions Parochial Schools Sororities Convents Licensed Hospitals Pension Trusts Student Cooperative Housing

- 2. In order to qualify for sales tax exemption, purchases must be used for the same purposes for which the nonprofit organization is granted exemption.
- 3. Purchases for the private benefit of any member, director, or officer of the nonprofit organization, or for any other individual are not eligible for exemption. Purchases used for social purposes are never exempt.

B. Purchases by Nonprofit Organization for Resale:

Furchases of tangible personal property purchased for resale by nonprofit organizations are eligible for sales tax exemption.

Money Earning Approval Form



□ Approved

□ Not Approved

| Group Money-Earning An activity planned and carried out by girls in partnership with adults to earn money for troop/ group trip, activities, or events. This does not include council-planned act ivies like the cookie program or fall product sale. | | | | | |
|---|-----------|---------|---|--|--|
| | | | rm and submit to your Community Development late and prior to scheduling or solicitation of funds. | | |
| Troop #: Ser | vice Uni | it #: | Grade Level: | | |
| Leader(s) Name(s): | | | Number of Girls Participating: | | |
| Troop is requesting permission for: \Box | Money- | Earnin | g Project 🛛 Project Funding | | |
| Did the troop participate in: | | | | | |
| Fall Product Program: | □Yes | □ No | If no, why not: | | |
| Cookie Program: | □Yes | □ No | If no, why not: | | |
| Other money-earning project this year: □Yes □ No If yes, what: | | | | | |
| Event/Project Description: | | | | | |
| Date of Event/Project: | Mon | iey-ear | ning goal or solicitation amount: \$ | | |
| □ Parent/Caregivers are aware of event/p | oroject l | 🗖 Back | of form is complete, including required budget | | |
| Activities or items the troop is earning mo | ney for: | | | | |
| How have the girls participated in plannin | g and pr | eparing | for this project: | | |
| Project Funding Only-Solicit Informa | tion | | | | |
| Name of Organization: | | | Contact Person: | | |

_____Email:___

Phone: ____

888.350.5090 | gswo.org customercare@gswo.org



Money Earning Approval Form

Troop/Group leaders please read the following statements and initial that you understand each statement. Please see your community development manager for clarification/questions

- Consult the *Safety Activity Checkpoints* and *Volunteer Essentials* for money-earning guidelines.
- The troop funds may not be distributed to individual girls or adults.
- Girls cannot participate in games of chance and/or product demonstration parties.
- Girls may not directly solicit funds (i.e. donations, sponsorships, grants or walk-a-thons) and should follow all
 policies pertaining to money-earning in the *Volunteer Essentials*.
- Girl Scout troops are an extension of Girl Scouts of Western Ohio, including the organization's IRS not-for-profit status. All grants and donations must be carefully monitored to ensure that Girl Scouts of Western Ohio complies with all IRS guidelines.
- Girl Scout troops may not, in most situations, solicit grants or donations from foundations corporations, businesses, or agencies. An exception to the above guideline is made if Girl Scout volunteers work for companies offering small grants (up to \$1,000) for special projects and not-for-profit groups supported by their employees.
- Prior permission must be obtained from the community development manager before adults are allowed to solicit
 donations on the behalf of a Girl Scout troop. The Girl Scout troop must submit this form along with a budget plan
 and budget for the proposed project.
- Reflection and evaluation is an important part of the troop money-earning process. Please be sure to incorporate
 this portion into your troops money-earning projects. You can ask the girls questions like: What did you like/dislike?
 What did you learn through this process? What would you do differently next time? How is this experience going to
 help you and your troop?

Below list your expected expenses and the projected use of your income from the money earning activity.

| Expenses for Me | oney Ea | rning A | etivity | | Use of Income from Money Earning Activity | | | | |
|--|---------------|---------------------|----------|--|---|-------|---------------|---------------------|-------|
| Item | # of Items | Cost per Item | Estimate | | Item | | # of Items | Cost per Item | Total |
| Yard Sale stickers $\mathbb{E} \mathbf{X}$ | AM2PI | E \$2.00 | \$4.00 | | Junior Vest | EX | AM2PI | E \$25 | \$50 |
| | | | | | | | | | |
| | | | | | | | | | |
| | | | | | | | | | |
| | | | | | | | | | |
| | | | | | | | | | |
| | | | | | | | | | |
| | | | | | | | | | |
| Total Exp | enses | | | | | Total | | | |
| Notes: | | | | | | | | | |

Signed: _

Date: _

New Leader Patches

Welcome New Leaders! We are so thankful for you and are excited that you will be leading your troop through many new experiences this year.

To commemorate these experiences, we want to provide you with a series of five free patches. Patches are a fun way to show an accomplishment for both girls and adults and are a great swag for your uniform vests. Together these five patches will create a compass that shows you are "Leading the Way."

To earn the compass patches in any order:

FREE

- Meet your community development manager staff from council or attend the New Leader Fair to earn the Leading the Way patch.
- Attend a local service unit meeting to earn the North patch.
- With your troop, attend any Girl Scout Council or Partner event to earn the South patch.
- With your troop, participate in the Product Program to earn the East patch.
- With your troop, complete a community service project to earn the West patch.

To receive your patches, complete the JotForm at <u>gswo.org/newleaderpatch</u>. You will receive an email which you can take with you to your local council office's front desk, to pick up the free patches you have earned. You can submit the form individually for each patch so you can put it on our vest right away!

Thank you for changing lives and building girls of courage, confidence and character who make the world a better place.



Questions? Contact: Customer Care at 888.350.5090 or <u>customercare@gswo.org</u>



888.350.5090 | gswo.org customercare@gswo.org



Girl Scout Terms

A

Alum – A former Girl Scout girl member Ambassador – A Girl Scout in grades 11-12

B

Badge – Official embroidered insignia earned by completing a certain number of requirements in the Girl's Guide to Girl Scouting. These earned awards are sewn on the front of the uniform and are distinguished from "participation patches" which are obtained by participating in various events.

Bridging – When girls move from one program grade level to the next; may include an award for the girls completing the bridging award requirements, and likely will include a ceremony.

Bronze Award – The highest award Girl Scout Juniors (4th and 5th grade) can earn. It requires completion of a Journey, a minimum of 20 hours building a team, exploring the community, choosing Take Action, planning it, putting plan in motion, and spreading the word about the project.

Brownie - A Girl Scout in grades 2-3

Buddy System – Safety practice that groups two or three girls together to keep watch over each other in an activity (for example, swimming or hiking). The system places girls of equal ability in the same group.

С

Cadette - A Girl Scout in grades 6-8

Circle – A group of service units that are generally geographically connected. Typically specific to Girl Scouts of Western Ohio.

Council – A corporation, chartered by Girl Scouts of the USA, organized for the purpose of developing, managing, and maintaining Girl Scouting within a defined geographic region. Our council is Girl Scouts of Western Ohio, which covers 32 counties throughout western Ohio and southeast Indiana.

Counselor in Training (CIT) – A Girl Scout who is taking a course (called Counselor-in-Training) to learn camp counselor skills.

CSA – Abbreviation of Cadette, Senior, and Ambassador.

D

Daisy - A Girl Scout in grades K-1

Day Camp – A camp program within a 12-hour period that lasts for a minimum of three days.

Destinations – A trip or event beyond girls' own troops and councils. Destinations fall into one of five different categories: international, outdoor, science, people, or getaways. All destinations events provide an opportunity for individual members to broaden their perspectives and give Girl Scouting enhanced visibility.

Digital Cookie – The Digital Cookie platform allows girls and volunteers to customize the way they learn and earn during the Girl Scout Cookie Program, using technology in new and engaging ways, all while earning cool cookie business badges along the way.

Digital Dough – Digital currency that Girl Scouts and troops earn throughout the year, including during the Girl Scout Cookie Program. It can be redeemed at the Girl Scouts of Western Ohio shop, or be put toward membership or program / camp registration.

Dues – \$25 fee paid annually to Girl Scouts of the USA for registration which goes directly to National Headquarters. One of the requirements for becoming a member of GSUSA.

Е

Early Bird – Early renewal campaign that takes place between April and June (specific dates change each year) with added incentives like increased cookie earnings and patches for girls who renew their membership before a certain date.

F

Flag Ceremony – Honors the American flag as the symbol of our country and all the hopes, dreams, and people it represents.

Founder's Day – Celebrated each year on October 31 in honor of Juliette Gordon Low's birthday.

G

Girl Guide – The original name for Girl Scouts, it is still used in many countries.

Girl Scout Leadership Experience (GSLE) – This is the Girl Scout program. The experience identifies all the elements that need to be in place for Girl Scouting to achieve its mission; Girl Scouting builds girls of courage, confidence, and character, who make the world a better place. When Discover, Connect, and Take Action activities are combined with the Girl Scout Processes of Girl-Led, Learning by Doing, and Cooperative Learning, girls achieve the desired and expected short-term leadership outcomes, ultimately resulting in Girl Scouting achieving its mission.

Girl Scout Terms

Gold Award – The highest award in Girl Scouts. Open to Girl Scouts in high school, Gold Award projects find a sustainable way to solve community problems.

GORP – An acronym with two possible meanings, depending on who you ask! Good Old Raisins & Peanuts, or Granola, Oats, Raisins, & Peanuts. A camp snack favorite!

GSUSA – Girl Scouts of the USA, the corporation that promotes the Girl Scout movement in the U.S.A., which includes the United States, its territories, and possessions.

GSWO – Girl Scouts of Western Ohio, the council that serves 32 counties throughout western Ohio and southeast Indiana.

Η

Highest Awards – Bronze, Silver, and Gold Awards. They are the highest honors a Girl Scout can earn. All three awards give girls the chance to do big things while supporting an issue they care about.

I

Insignia – Every Girl Scout item worn on the uniform (badges, awards, patches, stars, strips, etc.)

Investiture – A special ceremony in which a new member makes her Girl Scout Promise, receives their membership pin, and becomes a member of Girl Scouts.

J

Juliette – First name of Girl Scout founder Juliette Gordon Low. Term also used to refer to registered Girl Scouts who are not part of the traditional troop program. These girls still work toward the same badges and activities; they simply do not belong to a troop. They can join other girls at council-wide events and can participate in all Girl Scouts has to offer. They are also known as individually registered members (IRMs).

Junior - A Girl Scout in grades 4-5

Junior Counselor – A Girl Scout who has already completed both Counselor in Training (CIT) I and II programs and would like to further enhance her leadership skills by learning what it's like to be a camp counselor.

K

Kaper – A temporary job or responsibility, similar to a chore.

Kick-Off – A regional event that Girl Scouts of Western Ohio hosts for service team volunteers that typically occurs at the beginning of the membership year. Service units may also hold local kick-off events for troop leaders or other volunteers in the service unit.

\mathbf{L}

Lifetime Membership – A one-time fee that enables you to become a Girl Scout for life. This is available to any person 18 years of age or older or a high school graduate.

Μ

Membership Pin – Either of two pins; the trefoil with three faces (contemporary style) or trefoil with eagle (traditional style) pin. These pins signify the acceptance of the membership requirements.

Membership Year - October 1 - September 30

M2 - A program used by Troop Fall Product Managers during the Girl Scout Fall Product Program.

Ν

National Gold Award Girl Scouts – An honor given to 10 Girl Scout Seniors and Ambassadors each year whose Gold Award projects demonstrated extraordinary leadership, had a measurable and sustainable impact, and addressed a local challenge related to a national and/or global issue.

0

On Time Renewal – The membership renewal period running from the end of Early Bird until the end of the membership year, September 30.

Р

Patch Program – Patches earned by completing programs unique to individual councils or organizations. The required activities to complete the patch programs are generally found on the council or organization's website.

Petals – Earned awards by Girl Scout Daisies. Girls earn the Promise Center by showing they understand the Girl Scout Promise. Girls earn Petals by showing they understand the 10 parts of the Girl Scout Law.

Program Aide – Girl who has completed 6th grade, who has taken a specialized training to help troop/group leaders with the activities for their girls. Program Aides also help at day camps and CORE camps.

R

Resident Camp – Overnight camp. Sessions are generally for at least five days and four nights. The program is operated and staffed by the camp, and the supervision of campers is a camp responsibility. Campers stay overnight, and camp is responsible for campers 24 hours a day.

S

Sash – A type of uniform available to Brownies through Ambassadors. The sash sits on the right shoulder and crosses the body, resting on the left hip.

Senior - A Girl Scout in grades 9-10

Service Project – A project that helps the community with a specific and short-term need.

Service Team Volunteers – Volunteers who support and mentor troop volunteers in their service unit

Silver Award – The highest award a Girl Scout Cadette can receive. Earned by completing a Girl Scout Journey and the suggested minimum of 50 hours building a team, exploring the community, picking a Take Action project, developing the project, and spreading the word.

Sit-Upon – Lightweight pad or mat the girls make to "sit-upon" when the ground is dirty or damp.

Smart Cookies – A program used by Troop Cookie Managers during the Girl Scout Cookie Program.

S'mores – A sandwich made with graham crackers, chocolate, and a roasted marshmallow, invented by Girl Scouts.

Т

Take Action – A project that helps the community by identifying the root cause of the community need, has long-term benefits, and has sustainable community support.

Tunic – A type of uniform available to Daisies. It is worn over the shoulders and ties at the waist.

Trefoil – The official emblem of the Girl Scout movement in the United States of America, registered in the United States Patent Office by Girl Scouts of the U.S.A.

Troop – This group of girls and adults who meet on a regular basis to engage in Girl Scout Program activities. Troops are organized according to grade level, which places girls together with others in the same social/developmental stage. **Troop Adventure Camp (TAC)** – Two- or threenight stays at summer camp with troop leaders and other girls in the troop. Girls work together to design a custom camp adventure.

Troop Crest – A Girl Scout tradition that helps leaders easily identify Girl Scouts belonging to different troops while on a hike or other activity. There are currently 16 official troop crests available, and they are displayed on uniforms between the Girl Scout Council Identification Set and the troop numerals.

V

Vest – A type of uniform available to all grade levels.

Volunteer-Led Day Camp (VDC) – Special day camps run exclusively by our incredible volunteers, and vary from a few hours to a few days long. Girls enjoy a variety of outdoor activities where they connect with other girls and take action to make a difference in the community.

W

WAGGGS – The Word Association of Girl Guides and Girl Scouts, a global association supporting female-oriented and female-only Guiding and Scouting organizations in 150 countries.

World Thinking Day – Celebrated annually on February 22. Official Girl Scout holiday where girls traditionally learn about the cultures and traditions of WAGGGS member countries. This day also commemorates the birthdays of Lord and Lady Baden-Powell, the founders of the Scouting Movement worldwide.





UNTEER

888.350.5090 | gswo.org customercare@gswo.org

